# HEXSEALS® & E-SEELS®



**Environmental Sealing Boots for Switches & Potentiometers** 

APM HEXSEAL

# Why Environmental Protection Is Needed

n many applications ordinary electrical and/or electronic switches and potentiometers are susceptible to damage from water, oil, dust, dirt, salt spray, fungus and other environmental contaminants. Often, even factory-sealed, panel-mounted switches and potentiometers do not protect behind-panel circuitry from the entry of such hostile contaminants through the panel cutout in which the component is mounted. When reliability and survival in such hazardous environments is required, APM HEXSEAL's broad range of environmental sealing boots provide cost-effective, long-term protection.

#### **HOW APM'S SEALING BOOTS PROTECT**

APM's sealing boots are designed to protect your switches and potentiometers from hostile environments without compromising, or interfering with, the unit's basic operation.

Each seal is made from tough, high tear-strength elastomer resistant to most chemicals, lubricants, acids and solvents.

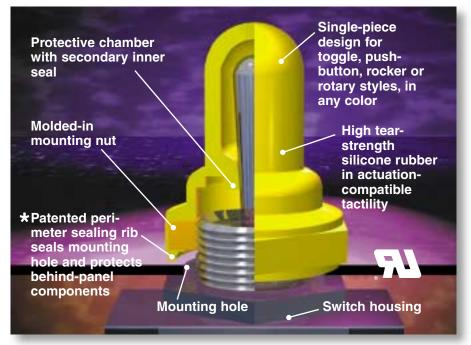


And each remains flexible over a wide operating temperature range ... with many units rated at -94°F to +400°F.

Most toggle, pushbutton and rotary shaft models feature a molded-in mounting nut, thus serving as both a reliable seal and mechanical mounting. In addition each HEXSEAL® and E-SEEL® features an integral proprietary sealing rib which serves to seal the panel cutout in which the component is mounted ... thus protecting behind-panel circuitry from leakage or blow-by.

Full toggle, pushbutton and rocker switch boots completely envelop the front-of-panel switch mechanism, providing reliable protection even under high-pressure washdowns. Rotary shaft and half toggle/pushbutton seals (in which the actuator protrudes) are designed to snugly hug the actuator to protect against entry of moisture, oil, dirt, dust, and other contaminants.

**EMI/RFI** and **Armored Protection.** For EMC-sensitive applications, APM offers a number of boots with a built-in, knitted Monel EMI/RFI shield. This integral shield guards against spurious signals entering or leaving equipment



through the switch mounting hole. Armored toggle and pushbutton switch seals are also available for those instances where severe mechanical abuse is anticipated.

Millions in Use. APM HEXSEAL's environmental sealing boots represent more than 50 years of research and product development. Working closely with both switch users and manufacturers, APM has developed an extensive family of standard and custom boots for toggle, pushbutton, rocker and rotary switches. Today APM's environmental seals are used around the world in a wide variety of industrial, commercial, and military applications. We would be pleased to help you select a standard unit, or discuss a custom design to satisfy your unique application needs.

**Custom Designs.** Should your requirement call for boots not shown in this catalog, please contact us for design assistance. The solution often lies in an inexpensive variation of a standard product.



© APM HEXSEAL CORP. 1999

# Protects against:

- Washdowns
- Salt water
- Oil and grease
- Dust and dirt
- Corrosion
- Fungus
- Cleaning solvents
- Acids
- Ozone
- Other harmful environmental contaminants

# **Typical Applications**

- Marine/boating instruments
- Chain saws
- · Power tools
- Machine tools
- · Food processing equipment
- · Chemical processing equipment
- · Spas/hot tubs
- Floor polishers
- · Vacuum cleaners
- Carpet cleaning systems
- · Lawn tractors
- Garden power tools
- Off-road construction equipment
- Portable test instruments
- · Forklift trucks
- Golf carts
- Snowmobiles
- Jet skis
- Mobile compressors
- Airline jetways
- Snow blowers
- Farm equipment
- · Commercial laundry equipment
- Construction elevators
- Woodworking equipment

- · Navigational equipment
- · Industrial control panels
- · Paint-spraying equipment
- Automotive/truck exterior control systems
- · Outdoor fuel dispensing systems
- · Tennis ball feeding machines
- Mopeds/motorcycles
- · Medical equipment
- Ski lift control panels
- Industrial/commercial power washers
- · "Crosswalk" control panels
- · Water pumping equipment
- · Ground support equipment
- Wireless communications equipment
- · Waste treatment equipment
- · Aircraft instrument panels
- Pressure washers
- · Hand-held lanterns
- Or any application requiring environmental protection for panel-mounted switches or potentiometers

## **Features and Benefits**

- UL and CSA-recognized HEXSEALS and E-SEELS ... facilitate easier agency "listing" of the equipment in which they are used.
- MIL-qualified ... most HEXSEALS are QPL approved under MIL-B-5423.
- Rugged silicone rubber material ... resists tearing and most environmental contaminants. Won't discolor, yellow, crack, or dry out.
- Perimeter sealing rib ... seals the panel cutout in which the switch or potentiometer is mounted.
- Secondary inner seal ... on many full toggle switch boots protects against entry of contaminants in the event the upper portion of the boot is cut, torn, or punctured.
- High-strength rubber-to-metal bond ... assures rubber will not peel away from the mounting nut.
- Pre-lubricated half-toggle, dual-seal full toggle, and rotary shaft boots ... for easier installation on large diameter actuators.
- Vibration-resistant mounting ... resists switch loosening due to vibration/shock.
- Wide operating temperature range ... assures long-term performance in the toughest thermal environments.
- Black color ... E-SEELS feature black anodized hardware and black silicone rubber for aesthetic compatibility.
- Wide range of available colors ... in addition to standard gray, black, and clear transparent models, units can be molded in an array of colors to meet your needs.
- Made in USA ... to insure continuity of service throughout the year.

# 3 Performance Levels to Choose From

APM HEXSEAL offers three distinct switch seal families from which to choose to meet your application's price and performance requirements.

## **HEXSEALS**°

# MILITARY-QUALIFIED INDUSTRIAL GRADE

- QPL-listed versions available.
- High tear-strength silicone rubber per ZZ-R-765
- Single-piece design
- -94°F to +400°F temperature range
- Suitable for military and industrial applications
- · UL-listed and CSA-certified

## **E-SEELS**°


#### INDUSTRIAL-COMMERCIAL GRADE

- · UL-listed and CSA certified
- High tear-strength silicone rubber
- Single-piece construction
- –80°F to +400°F temperature range
- Suitable for industrial and commercial applications

## **SNAP-SEELS**

#### COMMERCIAL-CONSUMER GRADE

- Neoprene rubber
- Two-piece design
- -65°F to +300°F temperature range
- Suitable for commercial and consumer applications



Radio remote crane and hoist controls



Accurate GPS navigation and mapping systems



Portable water quality instruments



ELEC-TRA-MATE® electric fishing reels



Boat switch panels



Washdown industrial motor speed and torque controls

# **Product Locator**

1	Toggle Switch Boots	Page 6 & 7
4	Pushbutton Boots	8 & 9
6	Indicator & Illuminated Pushbutton Switch Seals	. 10
4	Handset Switch Boots	. 10
	Rotary Shaft Seals	. 11
585	Rocker Switch Boots	. 12
	Economy Switch Seals	. 13
Installation Instructions	Installation Instructions	. 14
	Custom Switch Boots & Seals	. 15

# **Qualified Products List**

The following standard APM HEXSEALS are QPL-Listed, per QPL5423. Other QPL-listed products are available. Please consult factory.

H	EXSEALS		HI	EXSEALS		HEXSEALS				
Military P/N	APM P/N	Page	Military P/N	APM P/N	Page	Military P/N	APM P/N	Page		
M5423/01-01	N-1030	6	M5423/07-05	NH-3030S	8	M5423/09-08	N-9030-1/4RFI	l 11		
M5423/01-02	IN1030RFI	7	M5423/07-06	N-3030RFI	9	M5423/09-09	N-9040-1/8RFI	11		
M5423/02-01	N-1030B	6	M5423/07-07	NC-3030RFI .	9	M5423/09-10	N-9060-1/4RFI	11		
M5423/03-01	2030-B	7	M5423/07-08	NH-3030RFI .	9	M5423/09-12	N-9063-1/4RFI	11		
M5423/04-01	N-5030	6	M5423/07-09	N-3040RFI	9	M5423/09-14	N-9033-1/4RFI	l 11		
M5423/05-01	N-5030L	6	M5423/07-10	NH-3030SRFI.	9	M5423/10-01	N-5040G	8		
M5423/05-02	N-5030R	6	M5423/07-11	N-3030-2513 .	8	M5423/10-02	N-5040R	8		
M5423/06-01	3070	9	M5423/07-12	NC-3030-2513	8	M5423/10-03	N-5040	8		
M5423/06-02	3075	9	M5423/09-01	N-9030-1/8	11	M5423/11-01	N-5032B	6		
M5423/06-03	3073	9	M5423/09-02	N-9030-1/4	11	M5423/12-A9	1112/7			
M5423/06-04	3077	9	M5423/09-03	N-9040-1/8	11		2055 20050			
M5423/07-01	N-3030	8	M5423/09-04	N-9060-1/4	11	HANL	DSET BOOTS			
M5423/07-02	NC-3030	8	M5423/09-05	N-9065-3/8	11	Military P/N	APM P/N	Page		
M5423/07-03	NH-3030	8	M5423/09-06	N-9063-1/4	11	M5423/15-01	1211/13	10		
M5423/07-04	N-3040	8	M5423/09-07	N-9030-1/8RFI.	11	M5423/15-02	1211/14	10		
						M5423/15-03	1211/31	10		

# **Coggle Switch Boots**

HEXSEAL® and E-SEEL® toggle switch boots are molded from a high tear-strength silicone rubber bonded to a built-in mounting nut. Each encloses the base of the protruding switch bushing and forms a watertight and dust-tight seal against the front panel surface.

#### **SPECIFICATIONS**

Material: HEXSEALS: Silicone rubber conforms to ZZ-R-765 Class III.

GR 50 (unless otherwise specified)

E-SEELS — Silicone rubber polymer type ASTM D 1418

Mounting Nut: HEXSEALS: Brass, nickel-plated

E-SEELS: Brass, black-oxide

Temperature Range: HEXSEALS: -94°F to +400°F

E-SEELS: -80°F to +400°F

Pressure Range: Exceeds 15 psi internal and 1500 psi external.

(N5032B: 10 psi)

Operational Life: 50,000 actuations (minimum).

Shelf Life: Excess of 25 years.

Resistant to: Salt spray, sunlight, ozone, weather, fungus, and most

acids and lubricating oils

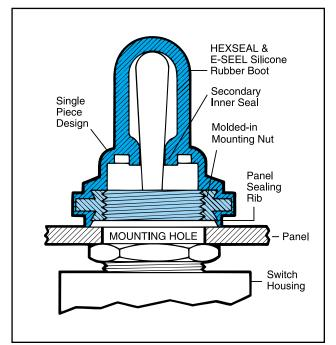
Military Approvals: Most HEXSEALS are QPL-approved to MIL-B-5423. (See QPL listing on page 5.)

Agency Recognition: E-SEELS and HEXSEALS are UL-listed to UL Std. 50 types 1-13, and meet CSA standards.

Installation: Please see installation instructions on page 14.

#### **HOW TO ORDER**

Specify APM boot part number and, if necessary, the appropriate bushing adaptor part number (please see page 14).



## FIGURE 1

#### Full-Toggle Switch Boots (with integral secondary seal)

#### Figure 1

-A
- C

uii-Toggi	C JWI	icii D	oots	( ** : : : :	mice	ji ai s	CCOIN	uai y Scaij		1 16	jui	C 1
Thread Size	Max. Toggle Height Above Bushing (in.)	Th or	A roat I.D. mm		B ight mm		c at mm	Military Part Number	APM Boot Part Number	Color*	HEXSEAL	E-SEEL
1/4-40NS-2B	.31	.104	2.64	.422	10.72	.375	9.58	M5423/04-01	N-5030	Grav		
1/4-40NS-2B	.37	.062	1.53	.500	12.70	.375	9.52	M5423/05-01	N-5030L†	Gray	•	
1/4-40NS-2B	.28	.062	1.58	.390	9.91	.375	9.52	M5423/05-02	N-5030R	Gray	•	
1/4-40NS-2B	.50	.062	1.58	.594	15.08	.375	9.52	_	N-5030S	Gray	•	
15/32-32NS-2B	.66	.219	5.55	.844	21.44	.625	15.88	M5423/01-01	N-1030	Gray	•	
1/2-32NS-2B	.66	.219	5.55	.844	21.44	.625	15.88	_	N-1030 <sup>1</sup> /2-32	Gray	•	
15/32-32NS-2B	.71	.219	5.55	.937	23.81	.625	15.88	_	C1131/27	Black		•

\*Other colors available. Please consult factory. †Material conforms to ZZ-R-765 Class III, Gr. 25

#### FIGURE 2

#### Full-Toggle Switch Boots (with constant I.D.)

#### Figure 2

B B
-----

				•			•					
Thread Size	Max. Toggle Height Above Bushing	oggle A eight Throat B C Military bove or I.D. Height Flat Part		roat B		Part	APM Boot Part Number	Color*	HEXSEAL	E-SEEL		
	(in.)	in.	mm	in.	mm	in.	mm				I	ш
M6 (metric)	.37	.116	2.95	.562	14.30	.352	9.00	_	1131/25	Black	•	
15/32-32NS-2B	.437	.210	5.35	.625	15.88	.625	15.88	_	1131/33	Gray	•	
M12 (metric)	.812	.234	5.95	.859	21.83	.625	15.88	_	1131/40	Black	•	
15/32-32NS-2B	.66	.219	5.55	.844	21.44	.625	15.88	M5423/01-02	IN-1030	Gray	•	
15/32-32NS-2B	.66	.256	6.50	.844	21.44	.625	15.88	_	1131/31	Gray	•	
15/32-32NS-2B	.90	.219	5.55	1.093	27.77	.625	15.88	_	1131/26	Gray	•	
15/32-32NS-2B	1.08	.390	9.92	1.328	33.37	.625	15.88	_	N-1002	Gray	•	
1/2-32NS-2B	.66	.219	5.55	.844	21.44	.625	15.88	_	IN-1030 <sup>1</sup> /2-32	Gray	•	
1/2-32NS-2B	.66	.256	6.50	.844	21.44	.625	15.88	_	1131/32	Black	•	
5/8-32UNS-2B	.78	.187	4.76	.844	21.44	.750	19.05	_	1131/23	Gray	•	
15/32-32NS-2B	.71	.219	5.55	.937	23.80	.625	15.88	_	C1131/28	Black		•

\*Other colors available. Please consult factory.

#### FIGURE 3

#### Half-Toggle Switch Boots (toggle actuator protrudes)

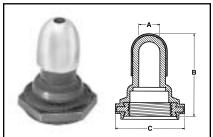
Figure 3

All Indian	riaii-roggi	e Switt	יוו טכ	ots (	loggi	e aci	uatui	prot	iuues		•	i igui e				
	Thread Size	Toggle Diameter Accom- modated		A roat I.D.	E Hei		( Fl		Military Part Number	APM Boot Part Number	Color*	IEXSEAL	SEEL			
		(in.)	in.	mm	in.	mm	in.	mm		Number		I	ш			
	1/4-40NS-2B	.062188	.047	1.19	.250	6.35	.375	9.53	M5423/11-01	N-5032B††	Gray	•				
	15/32-32NS-2B	.155240	.078	1.98	.437	11.10	.625	15.88	M5423/02-01	N-1030B	Gray	•				
	1/2-32NS-2B	.155240	.078	1.98	.437	11.10	.625	15.88	_	N-1030B <sup>1</sup> /2-32	Gray	•				
	<sup>15</sup> / <sub>32</sub> -32NS-2B	.155240	.078	1.98	.437	11.10	.625	15.88	_	C1132/20	Black		•			

\*Other colors available. Please consult factory. ††Material conforms to ZZ-R-765, Class II, GR. 40.

#### FIGURE 4 **Armored Full Toggle Boots**

Fig	jure	4



Thread Size	Max. Toggle Height Above Bushing	Th	A roat I.D.		B Height		) at	Military Part Number	APM Boot Part Number	Color	HEXSEAL	-SEEL
	(in.)	in.	mm	in.	mm	in.	mm				I	ш
15/32-32NS-2B	.66	.219	5.55	.875	21.44	.625	15.88	_	N-1030A	Gray	•	

Nickel plated brass cap bonded to boot.

#### FIGURE 5

#### **EMI/RFI Shielded Full Toggle Boots**

Figure 5

B
---

Thread Size	Max. Toggle Height Above Bushing	or	oat I.D.	B Height		C Flat		Military Part Number	APM Boot Part Number	Color*	HEXSEAL	E-SEEL
	(in.)	in.	mm	in.	mm	in.	mm					
1/4-40NS-2B	.36	.062	1.58	.500	12.70	.375	9.52	_	N-5030L RFI	Gray	•	
15/32-32NS-2B	.66	.219	5.55	.844	21.44	.625	15.88	M5423/01-02	IN-1030 RFI	Gray	•	
1/2-32NS-2B	.66	.219	5.55	.844	21.44	.625	15.88	_	IN-1030 RFI 1/2-32	Gray	•	
1/4-40NS-2B	.28	.062	1.58	.390	9.90	.375	9.52	_	N-5030R RFI	Gray	•	
1/4-40NS-2B	.50	.062	1.58	.594	15.08	.375	9.52	_	N-5030S RFI	Gray	•	

\*Other colors available. Please consult factory.

All standard EMI/RFI boots feature a knitted Monel shield. RFI/EMI shielded boots have an operational life of 15,000 actuations (minimum)

## **Back-of-Panel Mounted Toggle Switch Boots**

#### FIGURE 6 Full Toggle Boot

Figure 6

1	
<del>21 D222</del> 	C   A   -   B   B   -   -   -   -   -   -   -

A Throat or I.D.		Hei	3 ght		veen Holes	Wic		Boot Dian	ance Hole neter	Military Part Number	APM Boot Part Number	Color*	IEXSEAL	E-SEEL
ıncn	mm	inch	mm	inch	mm	inch	mm	inch	mm				_	ш
.315	7.91	.938	23.82	1.813	46.04	.750	19.05	.510	12.95	_	2030	Gray	•	

\*Other colors available. Please consult factory.

#### FIGURE 7 Half Toggle Boot (Toggle Actuator Protrudes)

#### Figure 7

-	9
	D D 2.125

A Throat or I.D.		E Hei			-	Wic	ith	Clear Boot Dian	Hole	Military Part Number	APM Boot Part Number	Color*	HEXSEAL	-SEEL
inch	mm	inch	mm	inch	mm	inch	mm	inch	mm				I	ώ
.093	2.38	.500	12.70	1.813	46.04	.750	19.05	.510	12.95	M5423/03-01	2030B	Gray	•	

\*Other colors available. Please consult factory.

DIMENSIONS FOR REFERENCE ONLY.

# **Pushbutton Boots**

HEXSEAL® and E-SEEL® push button boots are molded from a high tear-strength silicone rubber bonded to a built-in mounting nut. Each encloses the base of the protruding switch bushing and forms a watertight and dust-tight seal against the front panel surface.

#### **SPECIFICATIONS**

Material: HEXSEALS: Silicone rubber conforms to ZZ-R-765 Class III,

Gr. 60 unless otherwise specified.

E-SEELS: Silicone rubber polymer type ASTM D1418.

Mounting Nut: HEXSEALS: Brass, nickel-plated (unless otherwise

noted)

E-SEELS: Brass, black-oxide
Temperature Range: HEXSEALS: -94°F to +400°F

E-SEELS: –80°F to +400°F

Pressure Range: Exceeds 15 psi internal and 1500 psi external.

Operational Life: 50,000 actuations (minimum)

Shelf Life: In excess of 25 years

Resistant to: Salt spray, sunlight, ozone, weather, fungus, and most

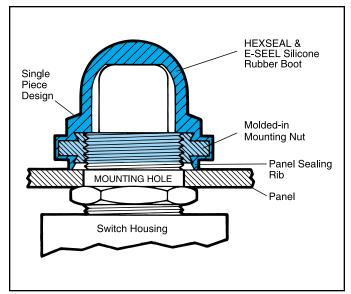
acids and lubricating oils

Military Approvals: Most HEXSEALS are QPL-approved to

MIL-B-5423. (See QPL listing on page 5.)

Agency Recognition: E-SEELS and HEXSEALS are UL-listed to UL Std. 50 types 1-13, and meet CSA standards.

Installation: Please see installation instructions on page 14.

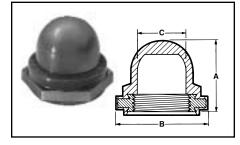


#### **HOW TO ORDER**

Specify APM boot part number and, if necessary, the appropriate bushing adaptor part number (please see page 14).

#### **FIGURE 8 Full Pushbutton Boots**

Figure 8



FI	GI	IRF	С

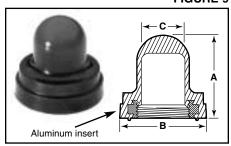
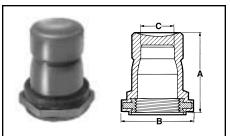


FIGURE 10



Thread Size	He	lunger ght		A	F	B lat	I.	C D.	Military Part	APM Boot Part Number	Color*	HEXSEAL	E-SEEL
OILO	inch	mm	inch	mm	inch	mm	inch	mm	Number	T dit Hamber		Ξ	й
8-40 NS-2B	.118	3.00	.226	5.70	.250	6.35	.125	3.18	_	1231/17	Gray	٠	
8-40 NS-2B	.188	4.76	.297	7.54	.250	6.35	.120	3.18	SCL6303A-03	N5045	Gray	•	
1/4-32NS-2B	.203	5.16	.313	7.94	.375	9.53	.188	4.76	M5423/10-01	N5040G	Gray	•	
1/4-32NS-2B	.453	11.51	.531	13.49	.375	9.53	.125	3.18	_	1231/32	Gray	•	
1/4-40NS-2B	.141	3.57	.313	7.94	.375	9.53	.188	4.76	M5423/10-03	N5040	Gray	•	
1/4-40NS-2B	.203	5.16	.313	7.94	.375	9.53	.188	4.76	M5423/10-02	N5040R	Gray	•	
1/4-40NS-2B	.344	11.51	.531	13.49	.375	9.53	.125	3.18	_	1231/31	Gray	•	
5/16-32UNEF-2B	.212	5.41	.359	9.13	.437	11.11	.156	3.97	_	1231/27	Gray	•	
3/8-27NS-2B	.545	13.80	.653	16.60	.500	12.70	.300	7.60	_	1231/8	Gray	•	
3/8-32NEF-2B	.545	13.80	.653	16.60	.500	12.70	.300	7.60	_	1231/35	Clear	•	
7/16-28UNEF-2B	.438	11.11	.719	18.26	.625	15.88	.422	10.72	_	NC3030 <sup>7</sup> /16-28	Clear	•	
7/16-32UN-2B	.438	11.11	.719	18.26	.625	15.88	.422	10.72	_	NC3030 <sup>7</sup> /16-32	Gray	•	
15/32-32NS-2B	.281	7.14	.547	13.89	.625	15.88	.422	10.72	M5423/07-01	N3030	Gray	•	
15/32-32NS-2B	.281	7.14	.547	13.89	.625	15.88	.422	10.72	M5423/07-11	N3030-2513	Clear	•	
15/32-32NS-2B	.438	11.11	.719	18.26	.625	15.88	.422	10.72	M5423/07-02	NC3030	Gray	•	
15/32-32NS-2B	.438	11.11	.719	18.26	.625	15.88	.422	10.72	M5423/07-12	NC3030-2513	Clear	•	
1/2-32NS-2B	.281	7.14	.547	13.89	.625	15.88	.422	10.72	M5423/07-03	NH3030	Gray	•	
1/2-32NS-2B	.188	4.76	.547	13.89	.625	15.88	.422	10.72	M5423/07-05	NH3030S	Gray	•	
1/2-32NS-2B	.469	11.91	.734	18.65	.625	15.88	.422	10.72	_	NC3030H	Gray	•	
5/8-24NEF-2B	.281	7.14	.609	15.48	.750	19.05	.515	13.10	M5423/07-04	N3040	Gray	•	
15/32-32NS-2B	.281	7.14	.547	13.89	.625	15.88	.422	10.72	_	C1231/41	Black		٠
<sup>15</sup> / <sub>32</sub> -32NS-2B	.438	11.11	.719	18.26	.625	15.88	.422	10.72	_	C1231/42	Black		٠

Figure 9

Thread Size		Plunger ight		A		B .D.		C D.	Military Part	APM Boot Part Number	Color*	HEXSEAL	SEEL
OILO	inch	mm	inch	mm	inch	mm	inch	mm	Number	T utt Hulliboi		罜	ES
3/8-27NS-2B	.330	8.38	.609	15.48	.641	16.27	.320	8.11	_	1221/12	Gray	•	
15/32-32NS-2B	.400	10.14	.719	18.26	.766	19.45	.375	9.53	_	1221/15	Gray	•	П
3/8-24NF-2B	.330	8.38	.609	15.48	.641	16.27	.320	8.11	_	C1221/22	Clear		•
3/8-27NS-2B	.330	8.38	.609	15.48	.641	16.27	.320	8.11		C1221/21	Black		•
3/8-27NS-2B	.330	8.38	.609	15.48	.641	16.27	.320	8.11	_	C1221/21 4	Clear		•
3/8-32NEF-2B	.330	8.38	.609	15.48	.641	16.27	.320	8.11	_	C1221/23	Clear		•

Mounting nut material: Aluminum

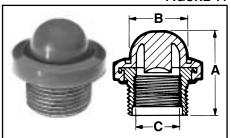
Figure 10

Thread Size		Plunger ight		A		B lat	l.	C D.	Military Part	APM Boot Part Number	Color*	HEXSEAL	E-SEEL
	inch	mm	inch	mm	inch	mm	inch	mm	Number	i ait itallibei		罜	й
7/16-28UNEF-2B	.313	7.94	.797	20.24	.625	15.88	.344	8.73	_	NC3030FL <sup>7</sup> /16-28	Gray	•	
7/16-32UN-2B	.313	7.94	.797	20.24	.625	15.88	.344	8.73	_	NC3030FL <sup>7</sup> /16-32	Gray	•	
15/32-32NS-2B	.313	7.94	.797	20.24	.625	15.88	.344	8.73	_	NC3030FL	Gray	•	

\*Other colors available. Please consult factory

#### FIGURE 11 Panel-Mounted Full Pushbutton Boots

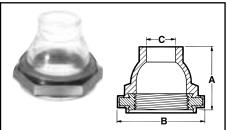
Figure 11



Outside Thread	Bus Hei	nger- hing ight		A	O	В .D.	C Inside Thread		APM Boot Part Number	Color*	HEXSEAL	E-SEEL
	inch	mm	inch	mm	inch	mm		Number			I	ш
5/8-27NS-2A	.438	11.11	.906	23.03	.875	22.23	1/2-32NS-2B	M5423/06-01†	3070	Gray	•	
5/8-24NEF-2A	.438	11.11	.906	23.02	.875	22.23	1/2-32NS-2B	M5423/06-03	3073	Gray	•	
5/8-27NS-2A	.688	17.46	.906	23.02	.875	22.23	1/2-32NS-2B	M5423/06-02†	3075	Gray	•	
<sup>5</sup> /8-24NEF-2A	.688	17.46	.906	23.02	.875	22.23	1/2-32NS-2B	M5423/06-04	3077	Gray	•	

\*Other colors available. Please consult factory. †Inactive for new designs. Material conforms to ZZ-R-765 Class III, Gr. 50.

#### FIGURE 12 Half-Pushbutton Boots (Pushbutton Actuator Protrudes)



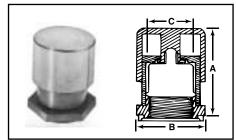
Thread Size		A ight		B lat		C oat	Military Part	APM Boot Part Number	Color*	HEXSEAL	SEEL
7 1	inch	mm	inch	mm	inch	mm	Number	i dit italiibei		Ξ	й
7/16-28NS-2B	.547	13.89	.625	15.88	.250	6.35	_	N3030B 7/16-28	Clear	•	
7/16-32UN-2B	.547	13.89	.625	15.88	.250	6.35	_	N3030B 7/16-32	Clear	•	
15/32-32NS-2B	.547	13.89	.625	15.88	.250	6.35	_	N3030B	Clear	•	П
1/2-32NS-2B	.547	13.89	.625	15.88	.250	6.35	_	NH3030B	Clear	•	

\*Other colors available. Please consult factory

#### **FIGURE 13 Armored Pushbutton Boots**

Figure 13

Figure 12

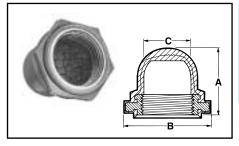


Thread Size		nger ight		A	F	B lat	l.	C D.	Military Part	APM Boot Part Number	Color	HEXSEAL	E-SEEL
	inch	mm	inch	mm	inch	mm	inch	mm	Number	i ait itallibei		포	й
15/32-32NS-2B	.438	11.11	.984	25.00	.750	19.05	.422	10.72	_	1238/1 SS	††	•	
<sup>15</sup> / <sub>32</sub> -32NS-2B	.438	11.11	.984	25.00	.750	19.05	.422	10.72	_	1238/5* SS	††	•	

\*P/N 1238/5 features a 11/4" diameter actuator button. ††Stainless steel housing with silicone boot.

#### FIGURE 14 EMI/RFI Shielded Full Pushbutton Boots

Figure 14



Thread Size		nger ight		A		B lat		C D.	Military Part	APM Boot Part Number	Color*	EXSEAL	E-SEEL
Size	inch	mm	inch	mm	inch	mm	inch	mm	Number	Fait Nullibei		Ξ	й
15/32-32NS-2B	.281	7.14	.547	13.89	.625	15.88	.422	10.72	M5423/07-06	N3030RFI	Gray	•	
15/32-32NS-2B	.438	11.11	.719	18.26	.625	15.88	.422	10.72	M5423/07-07	NC3030RFI	Gray	•	
1/2-32NS-2B	.281	7.14	.547	13.89	.625	15.88	.422	10.72	M5423/07-08	NH3030RFI	Gray	•	
1/2-32NS-2B	.188	4.76	.547	13.89	.625	15.88	.422	10.72	M5423/07-10	NH3030SRFI	Gray	•	
5/8-24NEF-2B	.281	7.14	.609	15.48	.750	19.05	.516	13.10	M5423/07-09	N3040RFI	Gray	•	
1/2-32NS-2B	.469	11.91	.734	18.65	.625	15.88	.422	10.72	_	NC3030HRFI	Gray	•	

\*Other colors available. Please consult factory.

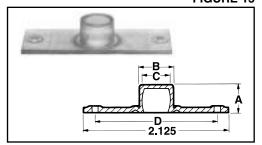
All standard EMI/RFI boots feature a molded knitted Monel shield. EMI/RFI shielded pushbutton boots have an operational life of 15,000 actuations (minimum)

## **Back-of-Panel Mounted Pushbutton Boots**

#### FIGURE 15 Full Pushbutton Boots

Figure 15

Figure 16



	A Height		В .D.	C	;	H	D ole itions	Wi	dth	Military Part Number	APM Boot Part Number	Color	HEXSEAL	SEEL
inch	mm	inch	mm	inch	mm	inch	mm	inch	mm	Number			Ξ	й
.906	23.02	.531	13.49	.453	11.51	1.813	46.04	.750	19.05	_	3050	Clear	٠	
.399	10.13	.438	11.11	.359	9.13	1.813	46.04	.750	19.05	_	3051	Clear	•	

Part numbers in this group conform to ZZ-R-765 Class III, Gr. 50.

#### FIGURE 16 Half Pushbutton Boots (Pushbutton Actuator Protrudes)

B C A A A 2.125

	A ight	_	B .D.	C Thr	; oat		D ole itions	Wie	dth	Military Part Number	APM Boot Part Number	Color	HEXSEAL	E-SEEL
inch	mm	inch	mm	inch	mm	inch	mm	inch	mm	Number	i ait ivallibei		Ī	ш
.578	14.68	.531	13.49	.156	3.97	1.813	46.04	.750	19.05	_	3050B	Clear	٠	

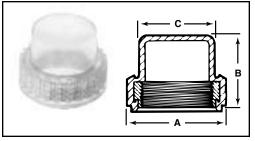
Part numbers in this group conform to ZZ-R-765 Class III, Gr. 50.

## **Indicator & Illuminated Pushbutton Switch Seals**

HEXSEAL® indicator and lighted pushbutton switch boots are molded from RUBRGLAS™, APM's proprietary transparent silicone rubber formulation, bonded to a threaded metal insert. Each encloses the base of the protruding indicator or lighted pushbutton switch bushing and forms a watertight and dust-tight seal against the front panel surface.

#### FIGURE 17 RUBRGLAS® Seals

Figure 17



Thread Size	A Width		B Height		C Boot O.D.		Fits Indicator Light #	Military Part	APM Boot Part Number	Color	HEXSEAL
Oize	inch	mm	inch	mm	inch	mm	Ligitt #	Number	i ait itallibei		뿦
11/16-32NS-2B	1.000	25.40	.750	19.04	.712	18.08	MS-25041	_	4082	Clear	•
11/16-32NS-2B	1.000	25.40	1.000	25.40	.712	18.08	_	_	4086	Clear	•
13/16-32NS-2B	1.125	28.58	.812	20.64	.843	21.43	_	_	4080	Clear	•
7/8-32NS-2B	1.125	28.58	.812	20.64	.858	21.79	_	_	4085	Clear	•
.850-24NS-2B	1.125	28.58	.812	20.64	.838	21.28	_	_	4088	Clear	٠

RUBRGLAS" seals have an operational life of 30,000 actuations (minimum), and a pressure rating of 15 psi internal/external. Note: See page 15 for example of custom designed seals for lighted pushbutton switches. DIMENSIONS FOR REFERENCE ONLY.



## Matching Colorizing Incandescent Lamp Filters Available

APM HEXSEAL also offers a broad range of silicone colorizing filters for miniature incandescent lamps. These easy-to-install filters turn a white/clear lamp into a colored indicator. Ask for SiliKrome® catalog SK100.

# **Handset Switch Boots**

Ideal for wireless communications applications, HEXSEAL® handset switch boots are engineered to rugged specifications, withstanding a minimum of half a million actuations.

#### **SPECIFICATIONS**

Material: Boot: Silicone rubber. Conforms to ZZ-R-765 Class III, Gr. 50

Temperature Range: -94°F to +400°F

Shelf Life: Excess of 25 years.

Operational Life: 500,000 actuations, minimum.

Resistant to: Salt spray, weather, sunlight, ozone and most acids Military Specifications: Most Hexseal products are QPL approved

under Mil-B-5423. For QPL listing, see page 5.




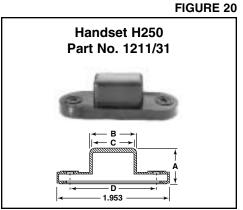
FIGURES 18, 19 & 20 DESCRIPTION	A		В		С		D Hole Locations		Width		Military Part Number	APM Part Number	Color*	XSEAL
	inch	mm	inch	mm	inch	mm	inch	mm	inch	mm		Number		뿔
Microphone M52, Handset H33/PT	.652	16.5	2.248	57.1	2.148	54.5	2.594	66.0	.612	15.5	M5423/15-01	1211/13	Gray	•
Handset H189	.406	10.4	1.300	33.0	1.250	31.7	3.380	85.9	.700	11.3	M5423/15-02	1211/14	Black	•
Handset H250	.576	14.6	.808	20.5	.718	18.2	1.500	38.0	.687	17.5	M5423/15-03	1211/31	Black	•

<sup>\*</sup>Other colors available. Please consult factory

FIGURE 18 FIGURE 19







# Rotary Shaft Seals For Switches & Potentiometers

HEXSEAL® and E-SEEL® rotary shaft seals are molded from a high tear-strength silicone rubber bonded to a built-in mounting nut. Each seal surrounds the rotary shaft and forms a watertight and dust-tight seal against the shaft and front panel surface.

#### SPECIFICATIONS

Material: HEXSEALS: Silicone rubber conforms to ZZ-R-765 Class III, GR

60 (unless otherwise specified)

E-SEELS: Silicone rubber polymer type ASTM D 1418

Mounting Nut: HEXSEALS: Brass, nickel-plated E-SEELS: Brass, black oxide

Temperature Range: HEXSEALS: -94°F to +400°F

E-SEELS: -80°F to +400°F

Pressure Range: Exceeds 15 psi internal and 1500 psi external

Operational Life: 50,000 actuations, minimum

Shelf Life: In excess of 25 years

Resistant to: Salt spray, sunlight, ozone, weather, fungus and most acids

and lubricating oils

Military Approvals: Most HEXSEALS are QPL-approved under

MIL-B-5423 (see QPL listing on page 5)

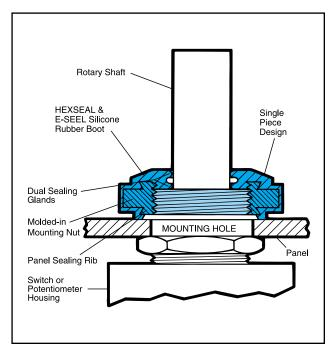
Agency Recognition: E-SEELS and HEXSEALS are UL-listed to UL

Std. 50 types 1-13, and meet CSA standards

Installation: Please see installation instructions on page 14.

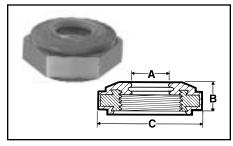
#### **HOW TO ORDER**

Specify APM boot part number and, if necessary, the appropriate bushing adaptor part number (please see page 14).



#### FIGURE 21 Rotary Shaft Seals

Figure 21

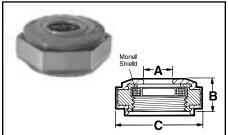


Thread Size	A Shaft Size		B Height		C Flat		Military Part	APM Boot Part Number	Color*	HEXSEAL	SEEL
	inch	mm	inch	mm	inch	mm	Number	i ait itallibei		Ξ	й
1/4-28NF2B	.125	3.18	.219	5.56	.375	9.53	_	N9042 x 1/8	Gray	•	
1/4-32NEF-2B	.125	3.18	.219	5.56	.375	9.53	M5423/09-03	N9040 x 1/8	Gray	•	
3/8-32NEF-2B	.125	3.18	.219	5.56	.500	12.70	M5423/09-01	N9030 x 1/8	Gray	٠	
3/8-32NEF-2B	.188	4.78	.219	5.56	.500	12.70	_	N9030 x 3/16	Gray	•	
3/8-32NEF-2B	.250	6.35	.219	5.56	.500	12.70	M5423/09-02	N9030 x 1/4	Gray	•	
3/8-32NEF-2B	.250	6.35	.359	9.12	.500	12.70	_	N9033 x 1/4	Gray	٠	
<sup>15</sup> / <sub>32</sub> -32NS-2B	.250	6.35	.219	5.56	.625	15.88	M5423/09-04	N9060 x 1/4	Gray	•	
1/2-32NS-2B	.250	6.35	.219	5.56	.625	15.88	M5423/09-06	N9063 x 1/4	Gray	•	
5/8-24NEF-2B	.375	9.53	.219	5.56	.750	19.05	M5423/09-05	N9065 x 3/8	Gray	٠	
5/8-24NEF-2B	.500	12.70	.219	5.56	.750	19.05	_	N9065 x 1/2	Gray	•	
3/8-32NEF-2B	.250	6.35	.219	5.56	.500	12.70	_	C1332/40	Black		•

\*Other colors available. Please consult factory.

#### FIGURE 22 RFI/EMI Shielded Rotary Shaft Seals

#### Figure 22

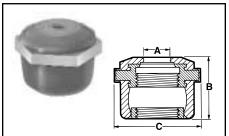


Thread Size	A Shaft Size			B ight		C lat	Military Part	APM Boot Part Number	Color*	HEXSEAL	E-SEEL
	inch	mm	inch	mm	inch mm		Number	Fait Number		뿦	й
1/4-32NF2B	.125	3.18	.219	5.56	.375	9.53	M5423/09-09	N9040 x <sup>1</sup> / <sub>8</sub> RFI	Gray	•	
3/8-32NEF-2B	.125	3.18	.219	5.56	.500	12.70	M5423/09-07	N9030 x 1/8 RFI	Gray	•	
3/8-32NEF-2B	.250	6.35	.219	5.56	.500	12.70	M5423/09-08	N9030 x 1/4 RFI	Gray	•	
3/8-32NEF-2B	.250	6.35	.359	9.12	.500	12.70	M5423/09-14	N9033 x 1/4 RFI	Gray	•	
<sup>15</sup> / <sub>32</sub> -32NS-2B	.250	6.35	.219	5.56	.625	15.88	M5423/09-10	N9060 x 1/4 RFI	Gray	•	
5/8-24NEF-2B	.375	9.53	.219	5.56	.750	19.05	M5423/09-11†	N9065 x 3/8 RFI	Gray	•	
1/2-32NS-2B	.250	6.35	.219	5.56	.625	15.88	M5423/09-12	N9063 x 1/4 RFI	Gray	•	
1/4-28NF-2B	.125	3.18	.219	5.56	.375	9.53	_	N9042 x <sup>1</sup> / <sub>8</sub> RFI	Gray	•	
3/8-32NEF-2B	.125	3.18	.531	13.49	.625	15.88	_	NLK9030 x <sup>1</sup> / <sub>8</sub> RFI	Gray	٠	
3/8-32NEF-2B	.250	6.35	.531	13.49	.625	15.88	_	NLK9030 x <sup>1</sup> / <sub>4</sub> RFI	Gray	•	

\*Other colors available. Please consult factory. †Inactive for new designs. All Standard RFI/EMI boots feature knitted Monel wire shields.

#### FIGURE 23 Locking Rotary Shaft Seals

#### Figure 23



	<b>,</b>										9	-	
Thread Size	A Shaft Size		B Height		C Flat		Lock Nut O.D.		Military Part	APM Boot Part Number		* HEXSEAL E-SEEL	EEL
	inch	mm	inch	mm	inch	mm	inch	mm Number Part		Fait Nullibei	Color*	뽀	υ S
1/4-32NS-2B	.125	3.18	.500	12.70	.500	12.70	.344	8.74	_	NLK9040 x <sup>1</sup> / <sub>8</sub>	Gray	•	
3/8-32NS-2B	.125	3.18	.531	13.49	.625	15.88	.469	11.91	_	NLK9030 x <sup>1</sup> /8	Gray	•	
3/8-32NS-2B	.250	6.35	.531	13.49	.625	15.88	.469	11.91	_	NLK9030 x 1/4	Gray	•	

\*Other colors available. Please consult factory.

## **Rocker Switch Boots**

E-SEEL® (Rock-R-Seel™) rocker switch boots are molded from RUBRGLAS™ — APM's proprietary high tear-strength, transparent silicone rubber. These durable and flexible boots seal out dust, dirt, and moisture ... without compromising switch operability, position status viewing or legend visibility. Each is designed to fully enclose the switch bezel, while our unique molded-in "panel sealing rib" forms a watertight and dust-tight seal against the front panel surface.

#### **SPECIFICATIONS**

Material: APM RUBRGLAS™ (transparent silicone rubber), polymer

type, ASTM D1418

Temperature Range: -80°F to +400°F

Operational Life: 50,000 actuations (minimum)

Resistant to: Salt spray, sunlight, ozone, weather, fungus, and most


acids and lubricating oils

Agency Recognition: Rock-R-Seels™ are UL-listed to UL Std. 50, types 1, 2, 4R, 5, 12, 12K, 13, and meet CSA

standards Shelf Life: Excess of 25 years

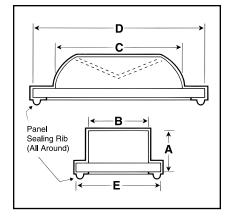


Specify APM boot part number.




**PHOTOS 1-7** 

	E-SEEL					Dime	nsions	;				Compatible with
Photo #	E-SEEL Part #	,	4	В		С		D		E		These Rocker Switch Manufacturers
		in.	mm	in.	mm	in.	mm	in.	mm	in.	mm	(Partial List)
1	C1111/7	.359	9.13	.609	15.48	.937	23.81	1.703	43.26	.900	22.87	Consult Factory
2	C1113/62	.297	7.54	.797	20.24	.687	17.46	1.093	27.78	.968	24.61	Arrow Hart – 2600 Series
3	C1113/63	.297	7.54	.406	10.32	.687	17.46	1.093	27.78	.515	13.10	Arrow Hart – 2600 Series
4	C1113/66	.228	5.79	.348	8.84	.531	13.46	.750	19.05	.531	13.49	Carlingswitch #621
5	C1113/70	.297	7.54	.437	11.11	.875	22.23	1.218	30.96	.640	16.27	Carlingswitch RSC Series
6	C1113/71 C1113/80	.413	10.49 14.22	.687 .750	17.46 19.05	1.046	26.59 34.92	1.327 1.750	36.51 44.45	.703	17.86 22.86	Carlingswitch M Series Airpax R11 Eaton/Heinemann LC-1 Potter W-33 Carling LTI6
7	C1113/75	.413	10.49	.687	17.46	1.046	26.59	1.437	36.51	1.390	35.32	Carlingswitch M Series Airpax R21 Eaton/Heinemann LC-2
Not Shown	C1213/53 C1213/60	.312 .350	9.14 10.16	.700 1.000	19.81 21.08	.700 .820	19.81 21.08	1.120 1.120	29.21 29.21	.800 .800	23.11 23.11	Oslo S Series Oslo S Series



DIMENSIONS FOR REFERENCE ONLY.



Carlingswitch M Series Rocker Actuator Switch with C1113/71 E-SEEL

# **Economy Switch Seals**

### **SNAPSEELS®**

SNAPSEELS® combine economy with performance for more moderate temperature conditions and lower-demand commercial-grade applications. Each consists of a molded neoprene boot which snaps over a specially designed shouldered mounting nut. These inexpensive boots are an ideal way to protect switches and potentiometers against dust, dirt, grease and moderate amounts of moisture.

#### **SPECIFICATIONS**

Material: Boot: Neoprene.

Color: Black (other materials and colors available on special order.)

Temperature Range: -65°F to +300°F

Shelf Life: 2 years.

Mounting Nut: Aluminum (see table below)

Installation: A. Mount the switch using SNAPSEEL shouldered mounting nut.

B. Press SNAPSEEL over switch actuator and snap over nut.

#### **HOW TO ORDER**

Select boot to fit switch type and dimensions. Choose shouldered mounting nut to mate with selected boot. **SEE TABLE BELOW FOR SHOULDERED MOUNTING NUT OPTION.** For example: When ordering a pushbutton boot PN 1211/10, also order its companion shouldered mounting nut P/N 2120/122/1.

#### **Pushbutton Boots**

Part No. 1211/10

Pushbutton Height from panel: Up to 9/16" Pushbutton Diameter: Up to 1/4" Bushing Diameter: 15/32" maximum

Part No. 1211/5

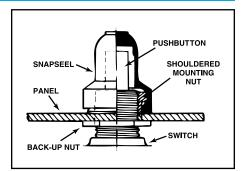
Pushbutton Height from panel: Up to 9/16" Pushbutton Diameter: Up to 1/4" Bushing Diameter: 3/8" maximum

Part No. 1211/32

Pushbutton Height from panel: Up to 19/64"

Pushbutton Diameter: Up to 1/8" Bushing Diameter: 1/4" maximum





### **Toggle Switch Boots**

Part No. 1111/4

Bat Handle Height from panel: 7/8" Bat Handle Diameter: Up to 1/4" Bushing Diameter: 15/32" maximum

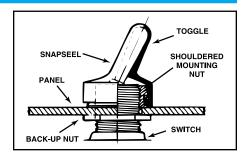
Part No. 1111/9

Subminiature Toggle Boot

Bat Handle Heights from panel: Up to 9/16"

Bat Handle Diameter: Up to 1/8" Bushing Diameter: 1/4" maximum





### **Rotary Shaft Boots**

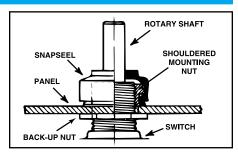
Part No. 1312/7

Shaft Diameter: 1/4" nominal Bushing Diameter: 3/8" maximum

Part No. 1312/8

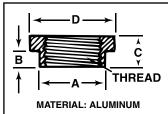
Shaft Diameter: 1/8" nominal Bushing Diameter: 1/4" maximum





#### SNAPSEEL™ Shouldered Mounting Nut Selection Chart

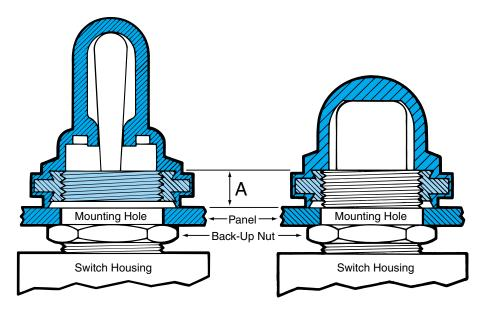
TO INSURE PROPER DESIGN FUNCTION, SNAPSEEL MUST BE USED WITH APM SHOULDER TYPE NUT (SEE CHART FOR SIZES). METRIC THREAD AVAILABLE ON REQUEST.



APM Part No.	Bushing	For use with		Dimensions							
(Shouldered Nut)	Thread Size*	SNAPSEEL P/N	Α	В	С	D					
2120/122/1	15/32-32	1211/10, 1111/4	17/32"	3/32"	11/64"	5/8"					
2120/122/2	3/8-27	1211/5, 1312/7	13/32"	3/32"	11/64"	1/2"					
2120/122/3	3/8-32	1211/5, 1312/7	13/32"	3/32"	11/64"	1/2"					
2120/122/5 2120/122/6 2120/122/7 2120/122/9 2120/122/10	1/4-40 M6 x .75 10-48 1/4-32 12-24	1211/32 1111/9 1312/8	9/32"	3/64"	3/32"	5/16"					

<sup>\*</sup>Other thread sizes available. Please consult factory.

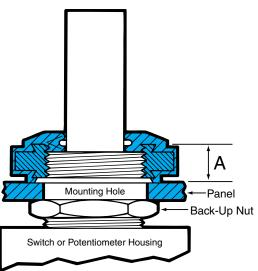
# INSTALLATION INSTRUCTIONS **FOR** THREADED HEXSEAL & E-SEEL BOOTS



#### **IMPORTANT — CAUTION**

#### **STEP 3: THREAD RULE DIMENSION A**

- 3 to 4 threads (maximum) for all toggle pushbutton and rotary shaft seals (except N5000 series).
- 2 to 3 threads (maximum) for N5000 series.



For proper installation of these boots, follow these five sequential steps. It is EXTREMELY IMPORTANT that the number of threads on the switch/potentiometer bushing EXPOSED ABOVE THE FRONT PANEL SURFACE be within the recommendation (see chart above). Failure to respect these maximums may result in boot damage (such as tearing).

- STEP 1. Remove front mounting nut from switch bushing.
- STEP 2. Put threaded bushing through panel.
- STEP 3. Adjust back-up nut to allow the specified number of threads to protrude past front of panel (see Dimension "A" above).
- STEP 4. If needed, install appropriate bushing adaptor.
- STEP 5. Install switch boot in place of front mounting nut.

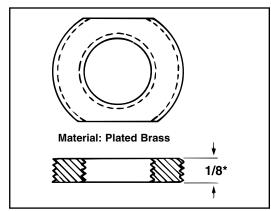
#### RECOMMENDED INSTALLATION TOOLS:

- Six point hex socket wrench.
- Spintite.
- Adjustable wrench (without serrated jaws).

## **Threaded Bushing Adaptors**

Inside (Bushing) Thread Size (Class 2B)	Outside (Boot) Thread Size (Class 2A)	APM Part Number
3/8-32	15/32-32	2500/1/5*
15/32-32	11/16-32	2500/1/7
1/2-32	11/16-32	2500/1/10
15/32-32	13/16-32	2500/1/8
1/2-24	13/16-32	2500/1/9
5/8-24	13/16-32	2500/1/11
5/8-24	7/8-32	2500/1/12
3/4-32	7/8-32	2500/1/13*
3/4-20	7/8-32	2500/1/14*





## Custom Switch Boots & Seals...

APM HEXSEAL tailors special boots for special needs. If your application requires boots not shown in this catalog, please call us for custom design assistance. Your need may be satisfied by an inexpensive variation of a standard product or mold. Whether your application calls for custom colors, other bushing/bezel sizes, alternative boot materials or a totally custom design, let us know. We have satisfied diverse requirements including full seals for an array of switches, transparent panel meter boots, and electronic connector seals.



### Pick a Shape ... Any Shape ...

For over fifty years, we've tackled a myriad of product-environmental sealing boot configuration challenges. Drawing on our experience with a wide range of exotic elastomers and high-precision molding, and using the latest computer-aided technology, APM has provided practical and economical solutions for the military, industrial and commercial markets. We welcome the opportunity to provide design assistance. Send us your product, specifications or drawings, and we'll gladly quote.



### ... Any Application

Shown at right are two examples of custom-designed silicone seals for use indoors or out. At top, a single-piece clear silicone rubber seal designed to protect delicate circuitry of the outdoormounted controls for a sophisticated audio system from hostile contaminants such as water, dust, dirt and pollen. Silicone rubber preserves tactile feel of buttons for smooth operation. Below, a single-piece tri-color (black, green and clear) silicone rubber seal designed for a remote automotive keyless entry control. With extensive experience in designing and molding a wide range of elastomers, APM specializes in developing costeffective sealing solutions for electrical and electronic applications.



### **Lighted Pushbutton Switches & Indicators**

These custom seals protect STACOSWITCH's Series 90 lighted pushbutton switches and indicators from penetration from fog, snow, salt spray, sand and dust. Resistant to kerosene, salt water, alcohol and light detergents, these watertight seals also assure the pushbutton remains attached to the switch under high-impact shocks up to 1,500 Gs. Just another example of how APM sealing boots help heighten the performance and reliability of your product.



# Armored Toggle & Pushbutton Seals

Having all the same sealing characteristics of our standard silicone sealing boots, our armored versions feature a stainless steel actuator that won't rust/corrode and meets the stringent requirements of the medical and food processing industries. In addition, the large actuator is ideal for applications where operators wear work or surgical gloves. These easy-to-install units are reusable, less costly, and seal the panel cutout in which the switch is mounted.



### **Custom Keypads**


You're looking at one of many variations of keypad seals used in telecommunications, security, medical, industrial and other applications where environmental protection is essential for long-term, reliable equipment performance.

Also available from APM
Hexseal: a complete line of Environmental Sealing Boots for Circuit Breakers.


**Ask for Catalog CB** 



# Learn more about our other standard and custom products... Ask for these catalogs:




Circuit Breaker Boots Catalog CB



Custom Elastomeric Seals Catalog CS



Incandescent Lamp Colorizing Filters • Catalog SK



Self-Sealing Fasteners Catalog SF200

APM HEXSEAL

44 Honeck Street • Englewood NJ 07631 • Tel.: (201) 569-5700 • Fax: (201) 569-4106 • Web: www.apmhexseal.com