EEXSEAL® & ESEEL®

Hermetic Environmental Sealing Boots for Switches & Potentiometers







Table of Contents

Why Hostile Switch Environments Need Protection	3
Typical Applications – Features & Benefits	4
Cross References	6
N.S.N. Series to APM P/N & Military Specifications	6
Anatomy of a Hermetic Sealing Boot	7
3 Performance Levels to Choose From.	7
Technical References	9
Toggle Switch Boots Specifications & Selection (Full & Half)1	0
Armored Toggle Switch Boots (Full)	11
EMI/RFI Shielded Toggle Switch Boots (Full)	11
Back-of-Panel Mounted Toggle Switch Boots.	11
Pushbutton Switch Boots (Full)12, 1	13
Armored Pushbutton Switch Boots (Full)1	13
EMI/RFI Shielded Pushbutton Boots (Full)1	13
Back-of-Panel Mounted Pushbutton Switch Boots	13
Indicator & Illuminated Pushbutton Switch Boots1	14
2-Way Radio Handset Switch Boots1	14
Rotary-Shaft Seals for Switches & Potentiometers 1	15
EMI/RFI Shielded Rotary-Seals for Switches & Potentiometers 1	15
Locking Rotary-Shaft Seals 1	15
Sealed Switches Bushing Sealing Washers*	6
Rocker Switch Boots1	17
Economy Switch Boots1	8
Installation Instructions – Bushing Adaptors	9
Metric Size Boots	20
IQ Series Toggle Switch Boots2	21

*Designed Specifically to Protect Mounting Hole Seal Integrity of Hermetically Sealed Switches



Matching Colors Available



Armored Versions



EMI/RFI Suppression Versions



Circuit Breaker Boots – See Catalog CB200

HEXSEAL[®] & E-SEEL[®] SEALING BOOTS – LIFE SUPPORT SYSTEMS FOR SWITCHES

Why hostile switch environment protection is needed

Unsealed switches are internally susceptible to damage and shorting from water, lubricants, dust, dirt, sand, salt spray, corrosive atmospheres, fungus and other damaging contaminants. Even factory sealed switch function is susceptible to ice and dust build-up. And, all switch panelmounting cutouts are vulnerable to contaminant seepage including spilled soft drinks, coffee, etc. APM's UL-recognized HEXSEAL[®] and E-SEEL[®] sealing boots provide complete and reliable, costeffective, long-term protection.




Toggle, Pushbutton, Rocker, Rotary Actuated Sealing Boots

How HEXSEAL[®] & E-SEEL[®] Boots protect

Working closely with switch, potentiometer and circuit breaker manufacturers and users for more than 60 years, APM has developed an extensive line of tough, pliant silicone rubber (other materials available for specific environments) panel seals that function harmoniously with the switch's manual and automatic operation and position status viewing. Our panel seals are UL 50 tested and Recognized. In this age of recalls and expensive field servicing, installing a HEXSEAL boot is the most effective and least expensive way to protect and guard against switch, circuit breaker and potentiometer failures.

NEMA Mounted Enclosure Example – Switch & Circuit Breaker Boots



Color Matching



All standard EMI/RFI boots feature a knitted Monel shield



www.apmhexseal.com

3



REMOTE HEXSEAL[®] boots protect switch, potentiometer & circuit breaker mechanisms from degradation due to harsh environments such as salt air/water, oils, dust and ice.



EXTREME HEXSEAL[®] boots will protect switches and keep them functioning to temperatures down to -94°F (-70°C).

Typical Applications

- Marine instrument panels
- Military equipment and vehicles
- Food processing equipment
- Air conditioning systems
- Heat pumps
- Off-road construction equipment
- Machine tool controls
- Spas/hot tubs
- Commercial laundry equipment
- Construction elevator controls
- Waste treatment system controls
- Chemical plant process controls
- Paint spraying equipment
- Industrial machinery
- Medical electronic equipment
- Ground support equipment
- Electronic/electrical instrument control panels
- Emergency power equipment
- Outdoor compressor/pump controls
- Transport refrigeration systems
- Automotive diagnostic equipment
- Lighting control centers
- Commercial refrigeration systems
- Or any application requiring environmental protection for switches.

Learn how others apply HEXSEAL[®] Switch Boots – visit our website "Sealing Solutions" application notes.



RUGGED HEXSEAL® boots are used for controls protection in industrial, manufacturing and processing plants — hostile conditions which are dusty, dirty, greasy and corrosive.



RELIABLE Surgery rooms and food processing plants require frequent wash downs. Their switches benefit from HEXSEAL[®] IP66-68 Rated boots by maintaining dry, clean reliable performance.

Features & Benefits

- **Designed and made in USA** ... to insure high, consistent quality with local full tech service backup.
- Exclusive UL-Recognized HEXSEAL[®] & E-SEEL[®] Boots ... facilitate easier "agency approval" of the equipment in which they are used. No other competitive seals in the world have these approvals.
- Third party inspection ... UL regularly inspects our facilities and products.
- Military Specifications ... most HEXSEAL[®] Boots are produced to meet MIL-DTL-5423 (see product pages specification charts).
- **Time Tested** ... since our original patents and for more than 60 years, millions of HEXSEAL[®] Boots reliably function in hostile conditions throughout the world.
- Transparent RUBRGLAS[®] (indicators) rugged silicone rubber material ... resists tearing and most hostile environmental contaminants. Retains tactile feel, will not discolor, yellow, crack or dry out due to UV/aging.

- Choose precise boot color for color matching ... to match panel and/or delineate function identification.
- **DFARS** compliant
- RoHS compliant ... per document 2002/95/EC
- Patented perimeter sealing rib ... seals the switch/circuit breaker panel-mounting cutout, preventing contaminant seepage.
- Toggle actuated boots feature secondary inner seal ... to protect against contaminant entry in the event the upper chamber portion is punctured. And, also protects against differential pressure. (See figure 4.)
- All toggle and pushbutton boots feature high-strength rubber-to-metal bond ... cross-linking adhesion assures rubber will not separate from the mounting nut.
- Pre-lubricated (optional) half-toggle and full-toggle boots ... assure easier installation on large diameter actuators.
- Custom design requirements welcome ... in addition to standard products described in this catalog, APM provides technical design assistance with fast, economical prototyping.

CROSS REFERENCES — UNSEALED SWITCHES

(Partial list — consult factory for additional listings for these and other manufacturers)

Toggle Switches

APM Hexseal P/N*	Carlingswitch	E-Switch	Cutler Hammer	Gaynor	Siemens	Sensata	Honeywell	ITT (C&K)	APEM	Eaton
Boots					Toggle	Switches				
Your choice of Full-toggle boot: (15/32-32 Thread) N1030 IN1030 IQ1030 C1131/27 C1131/28 or Half-toogle boot: (15/32-32 Thread) N1030B C1132/20	I & G Series with 52, 63, or 73 style toggle actuator F Series with 22, 62, 63, or 73 style toggle actuator H Series with 63 or 73 style toggle actuator C Series with 52 or 73 style toggle actuator 110/216 Series with 21, 22, 52, 63, / 73 style toggle actuator (Model Numbers: 110, 111, 112, 160, 216, 316, & 516) D Series DK/EK Series with 32, 72, or 73 style toggle actuator	100 Series W/T7 actuator 100 Series W/T8 actuator	8690K1/K2 73xxK Series through 76xxK Series 82xxK Series 83xxK Series	6600 Series 7000 Series 7100 Series 7200 Series 9000 Series 9100 Series 9200 Series	W31 Series	AP12 Series AP112 Series (Requires APM adt Bushing 2500/1/5, 15/32-32 to 3/8-32) B1/B2 Series (Snapak) (Requires APM boot with 1/2-32 threaded insert)	NT Series (Non-locking Ac- tuator)	7000 -T & T1 Series (15/32-32 Thread) 9000 -T & T1 Series (15/32-32 Thread)	ST2 Series	8510 - 8512 Series 8520 - 8522 Series 8526 - 8528 Series 8536 - 8568 Series 8533 - 8532 Series 8500 - 8502 Series 8570 - 8572 Series A3-200 Series A3-210 Series 8836 - 8838 Series 8843 - 8845 Series 8866 - 8869 Series

Locking Toggle Switches

APM Hexseal P/N*	Honeywell	Eaton
Boots	Locking To	oggle Switches
Locking Toggle Boots: (15/32-32 Thread) 1132/31 C1132/26	11TW1-2 Series 11TW1-3 Series 11TW1-8 Series 12TW1-2 Series 12TW1-3 Series 12TW1-8 Series 2LT1 Series	8536 - 8538 Series 8503 - 8505 Series 8573 - 8575 Series 8505A3-213 Series 8505A3-209 Series 8836 - 8838 Series 8843 - 8845 Series 8855 Series 8866 - 8869 Series

Rocker Switches

APM Hexseal P/N	Compatible with these Rocker Switch Manufacturers (Partial List)
C1111/7	Consult Factory
C1113/62	Eaton/Arrow Hart - 2600 Series
C1113/63	Eaton/Arrow Hart - 2600 Series
C1113/66	Carlingswitch #621
C1113/70	Carlingswitch RSC Series
C1113/71	Carlingswitch M Series Sensata R11 Eaton/Heinemann LC-1
C1113/80	Siemens W-33 Carling LTI6
C1113/75	Carlingswitch M Series Sensata R21 Eaton/Heinemann LC-2
C1213/53	Oslo S Series
C1213/60	Oslo S Series

*For metric sizes consult factory.

Rotary Switches

APM Hexseal P/N*	Grayhill	Honeywell-Clarostat
Rotary Shaft Seals	Rotary Switch Series	
N9042x1/8 1/4-28 thd.	STD. 1/8 (.125) shaft 50 std, 51 std, 56 std., 26, 51	
N9030x1/4 3/8-32 thd. (M5423/09-02)	1/4 (.250) shaft 19, 24, 50,51, 5000, 71B, 71MB, 71BF, 71MBF, 62A, 62V, 62D, 62F, 62R, 61A, 61B, 61C, 61S (.250 shaft), 61K, 61R, 61Z, 25, 25L, 71 (.250 shaft), 42, 43, 44, 54, 53, 57, 59	1/4 (.250) shaft H - CL Series 73, 308, 309, 380C3, 600EN
N9030x1/8 3/8-32 thd. (M5423/09-01)		1/8 (.125) shaft 388L, RA10L, RA20L, RV4L, RV6L, 308L, 309L
N9040x1/8 1/4-32 thd. (M5423/09-03)	1/8 (.125) shaft 71A, 71MA, 71AF, 71MAF, 71BT, 61M, 61S (.125 shaft), 71 (.125 shaft), 08, 09	1/8 (.125) shaft 388N, 389N, 392, 308N, 309L, RA10N, RA20N, RV4N, RV6N
N9063x1/4 1/2-32 thd. (M5423/09-06)	<u>1/4 (.250) shaft</u> 63K, 63R	

Pushbutton Switches

APM Hexseal P/N*	Eat	ton	Carling	Gaynor	Siemens	NKK
Pushbutton Boots			Pushbutton S	Switch Series		
Pushbutton boots: (15/32-32 Thread or 7/16-28 Thread) NC3030, C1231/42	8411/K7/K8/K1 8432, 8433, 8943/K28/K2	35 K 12A, 7836 K 11B K7/K8/K12, 8418/K2/K12 I32, 8433, 7193/K101 I3/K28/K29, 8980/K202 28K2, 7227K2, 7229K2		16-3P, 1/0/1/2 6616, 6617 W58 - 4 110/316P 641 6616, 6617 W58 - 1		MB2000 SB 265 SCB - 2A
	Eaton	Carling	Siemens	Honeywell	APEM	C&K
Pushbutton boots: (15/32-32 Thread or 7/16-28 Thread) N3030 C1231/41	8440 8411 K5/K13 8418 K1/K11 8448 K1/K2 8943 K28/K29	"P" P26 P27	W58 - 4 W58 - 1 W58 Series (15/32-32 Thread or 7/16-28 Thread)	2PB Series (15/32-32 Thread)	300 Series (With T1 option)	8500M 8500S 8500T

NOTE: 7/16-28 thread needs to be requested where required for proper fit. M12 thread needs to be requested where required for proper fit as well.

RoHS Compliant

CROSS REFERENCES — UNSEALED SWITCHES (Partial list – consult factory for additional listings for these and other manufacturers) (Continued)

Toggle Switches

APM Eaton Carling Gaynor Siemens NKK Honeywell APEM ITT (C&K) Hexseal P/N* PUSHBUTTON BOOTS **Pushbutton Switch Series** 7835 K 12A, 7836 K 11B, Pushbutton boots: 16-3P (15/32-32 Thread or MB2000 8411/K7/K8/K12, 8418/K2/K12, 6611, 6612, 170/172 W58 - 4 7/16-28 Thread) 8432, 8433, 7193/K101, 6616.6617. SB 265 110/316P W58 - 1 NC3030 8943/K28/K29, 8980/K202, 7000, 7100 SCB - 2A 641 C1231/42 7228K2, 7227K2, 7229K2 8440 Pushbutton boots: W58 - 4, W58 - 1 (15/32-32 Thread 8411 K5/K13 "D" **2PB Series** 8500M 300 Series or 7/16-28 Thread) W58 Series 8418 K1/K11 P26 (15/32-32 8500S (With T1 option) (15/32-32 Thread N3030 8448 K1/K2 P27 Thread) 8500T or 7/16-28 Thread) C1231/41 8943 K28/K29

*For metric sizes consult factory.

SEALED SWITCHES

Panel Bushing Washer

APM Hexseal P/N	APEM	Honeywell	Eaton	ITT (C&K)
SEALING WASHERS		Sealed Toggle Sv	vitches	
Compatible Switch Bushing 15/32-32 60064 Diameter .677" Thickness .120" 60225 Diameter .665" Thickness .110"	ST1-1KM4 & M5 Series ST1-2KM4 & M5 Series ST1-3KM4 & M5 Series ST1-4KM4 & M5 Series ST2-1KM4 & M5 Series ST2-2KM4 & M5 Series ST2-3KM4 & M5 Series ST2-4KM4 & M5 Series ST2-5KM4 & M5 Series ST2-6KM4 & M5 Series ST2-7KM4 & M5 Series	11TW1-2 Series 11TW1-3 Series 11TW1-8 Series (With Suffex D, F, G) 12TW1-2 Series 12TW1-3 Series 12TW1-8 Series (With Suffex D, F, G) 11ST Series 1TL1 Series 2TL1 Series 4TL1 Series	8510 - 8512 Series 8520 - 8522 Series 8526 - 8528 Series 8566 - 85 68 Series 8530 - 85 32 Series 8533 - 8535 Series 8500 - 8502 Series 8503 - 8505 Series 8570 - 8572 Series 8573 - 8575 Sereis A3-209 Series A3-210 Series 8836 - 8838 Series 8843 - 8845 Series 8846 - 8869	7000 Series T and T1 Miniature Toggle Switches

Cross Reference N.S.N. Series to APM Part Numbers

Series	Item Description
5305-	Self-Sealing Fasteners – Screws
5306-	Self-Sealing Fasteners – Bolts
5309-	Self-Sealing Fasteners – Bolts
5310-	Switch Sealing Boots
5320-	Self-Sealing Fasteners – Rivets
5325-	Switch Sealing Boots
5330-	Switch Sealing Boots
5340-	Circuit Breaker Boots
5925-	Circuit Breaker Boots
5930-	Switch Sealing Boots
5975-	Switch Sealing Boots
5999-	EMI/RFI Suppression Switch Sealing Boots
6210-	Incandescent Lamp Filters
6220-	Incandescent Lamp Filters

Meets Military Specifications**

Government Designation	APM Part Number	Government Designation	APM Part Number
M5423/01-01	N-1030	M5423/09-07	N9030 1/8 RF1
M5423/01-02	IN1030RFI	M5423/09-08	N9030 1/4 RF1
M5423/02-01	N-1030B	M5423/09-09	N9040 1/8 RF1
M5423/03-01	2030-B	M5423/09-10	N9060 1/4 RF1
M5423/04-01	N-5030	M5423/09-11	N9065 x 3/8 RF1
M5423/05-01	N-5030L	M5423/09-12	N9063 1/4 RF1
M5423/05-02	N-5030R	M5423/09-14	N9033 1/4 RF1
M5423/06-01	3070	M5423/10-01	N-5040G
M5423/06-02	3075	M5423/10-02	N-5040R
M5423/06-03	3073	M5423/10-03	N-5040
M5423/06-04	3077	M5423/11-01	N-5032B
M5423/07-01	N-3030	M5423/12-A9	1112/7
M5423/07-02	NC-3030	M5423/13-01	HE1076
M5423/07-03	NH-3030	M5423/13-02	HE1077
M5423/07-04	N-3040	M5423/13-03	HE1075/3
M5423/07-05	NH-3030S	M5423/14-01	HE1040
M5423/07-06	N-3030RFI	M5423/14-02	HE1035
M5423/07-07	NC-3030RFI	M5423/14-03	HE1070
M5423/07-08	NH-3030RFI	M5423/14-04	HE1080
M5423/07-09	N-3040RFI	M5423/14-05	HE1015
M5423/07-10	NH-3030SRFI	M5423/14-06	HE1020
M5423/07-11	N-3030-2513	M5423/14-07	HE1050
M5423/07-12	NC-3030-2513	M5423/14-08	1113/26
M5423/09-01	N-9030-1/8	M5423/15-01	1211/13
M5423/09-02	N-9030-1/4	M5423/15-02	1211/14
M5423/09-03	N-9040-1/8	M5423/15-03	1211/31
M5423/09-04	N-9060-1/4	M5423/16-01	60225
M5423/09-05	N-9065-3/8	M5423/16-01	60064
M5423/09-06	N-9063-1/4		

**APM's policy is to manufacture our HEXSEAL® sealing boots as defined by the requirements of MIL-Spec MIL-DTL-5423 which we regard as the standard for the switch, circuit breaker and potentiometer industry. These requirements were formulated based on our original patent.

DFARS material is standard on all boots.

Cage Code: 97539



800.498.9034

www.apmhexseal.com

Anatomy of a Hermetic Sealing Boot

The cut-a-way of the boot shown contains an integral secondary seal (Fig. 1) that provides additional protection against differential pressure (inside equipment vs atmospheric) that compresses/seals the toggle-actuator. The secondary chamber also creates a second-barrier should the top half be breached or compromised in any way. All HEXSEALS and E-SEELS also feature our patented flange sealing rib to prevent leakage from seeping past the mounting hole.

Two mounting methods are offered. Our standard bonded nickel-plated brass mounting-nut which replaces the switches original exterior mounting-nut (which is discarded) and an optional method that uses a bonded aluminum IQ Concentro-Nut[™] (Fig. 2) that fits over the original switch exterior mounting nut. The Concentro-Nut option is ideal for maintenance servicing applications where minimum switch disturbance is desirable.

The switch mounting holes on hermetically sealed switches also need environmental panel protection from possible contaminant seepage, i.e., moisture, dust, spilled coke and coffee, etc. For this reason, APM has developed a bonded silicone rubber-stainless steel switch bushing seal (Fig. 3). This special seal, specifically designed for hermetically sealed switches, is superior to ordinary O-rings or washers and meets the stringent requirements of MIL-DTL-5423/16-01, MS 25196, and is a UL recognized component.

Protects an Unsealed Switch

Fig. 1

Single-piece design for toggle, pushbutton, rocker or rotary styles, in any color

High tear-strength silicone rubber with actuation-compatible tactility

Nautilus[®] design protective chamber with secondary inner seal

Molded-in mounting nut cross-linked to silicone sheath exterior

Patented perimeter sealing rib seals mounting hole and protects behindpanel components. No O-ring required.

Mounting hole



Sealed switches require panel cut-out protection ...

Bushing seal for protection of hermetically sealed switches





3 Performance Levels to Choose From

SNAP-SEALS[®]

GOOD

- Commercial Grade
- Neoprene rubberTwo-piece design
- rwo-piece design
 -65°F to +300°F (-53°C to +148°C)
- temperature range
 Suitable for some commercial and consumer applications including low-cost appliances and tools

E-SEELS

BETTER • Industrial Grade •

- UL-recognized component for US & Canada
- High tear-strength silicone rubber (other materials available)
- Single-piece construction
- -80°F to +400°F (-62°C to +204°C) temperature range
- Suitable for industrial and commercial applications

HEXSEALS[®]

• Military Grade •

- High tear-strength silicone rubber per A-A-59588, Class 3B (other materials available)
- Single-piece design
- -94°F to +400°F (-70°C to +204°C) temperature range
- Suitable for military and industrial applications
- UL-recognized component for US & Canada

Technical References

SURVIVING HOSTILE CONTROL SYSTEM ENVIRONMENTS

There is an IP-rated UL-recognized environmental sealing boot expressly designed for selected control components (e.g., switches, circuit breakers, potentiometers, panel meters) that mates with and will provide a number of benefits consistent with design considerations that comply with MIL-DTL-5423 specifications. Originally designed for U.S. military naval applications - rugged handling (with and without gloves), corrosive atmospheres, lubricant contact, frequent wash-downs — these sealing boots have repeatedly proven their battle-tested worthiness. By supporting all the major manufacturers of switches, potentiometers, and circuit breakers, the same protection and reliability are available for a wide spectrum of commercial and industrial switches through the APM HEXSEAL® and E-SEEL® sealing boot system. The following reference data and cross reference charts should be helpful in making your selection, however please do not hesitate to contact our sales support department for assistance.

Enclosure Ratings

To cost-effectively satisfy this application diversity, manufacturers of electrical/electronic equipment enclosures offer a range of products which provide varying degrees of environmental protection. In the interest of "standardizing" an electrical enclosure's performance, standards-making organizations such as NEMA, UL, CSA, and IEC have established various standards (Table 1).

Use of NEMA ratings does not require independent testing. Compliance is left to the manufacturer. On the other hand, UL conducts an independent evaluation of the submitted product. Tests are performed either at UL's laboratories or witnessed by UL engineers at the manufacturer's location. In addition, UL requires follow-up inspections (which may include testing) to assure adherence to prescribed materials and manufacturing procedures.

These ratings provide a quantitative measure of an enclosure's ability to operate in the environment in which it will be used. Each rating defines the degree of protection against rain, snow, sleet, wind-blown dust, hosedown, corrosive agents, and occasional submersion.

While the detailed wording of ratings from standard to standard varies, each is based on similar application descriptions and performance expectations (Table 2). For example, an enclosure meeting UL Standard 50, Type 6 ratings (and similarly NEMA Standard No. 250, Type 6) is designed for indoor and outdoor use. It provides the degree of protection against hosedown, icing, dust, and the entry of water during temporary submersion at the limited depth required for this rating.

Table 1. Selected Electrical Enclosure Standards

- National Electrical Manufacturers Association NEMA Standards Publication No. 250, "Enclosures for Electrical Equipment"
- National Electrical Manufacturers Association NEMA Standards Publication No. ICS6, "Enclosures for Industrial Controls and Systems"
- Underwriters Laboratories Inc. UL 50, "Standard for Safety, Enclosures for Electrical Equipment"
- Underwriters Laboratories Inc. UL 508, "Standard for Safety, Industrial Control Equipment"
- Canadian Standards Association CSA Standard C22.2 No. 94 "Industrial Control Equipment for Use in Ordinary (Non-Hazardous) Locations"
- International Electrotechnical Commission, IEC 60529 (Ed. 2.1 b:2001) "Degree of Protection Provided by Enclosures (IP code)"

Table 2. NEMA Enclosure Types

Type Intended Use and Description for Electrical Equipment

-Indoor use primarily to provide a degree of protection against limited amounts of falling dirt.
 Indoor use primarily to provide a degree of protection against limited amounts of falling water and dirt.
- 3Outdoor use primarily to provide a degree of protection against rain, sleet, windblown dust and damage from external ice formation.
- 3R......Outdoor use primarily to provide a degree of protection against rain, sleet, and damage from external ice formation.
- 3S......Outdoor use primarily to provide a degree of protection against rain, sleet, windblown dust and to provide for operation of external mechanisms when ice laden.
- 4.....Indoor or outdoor use primarily to provide a degree of protection against windblown dust and rain, splashing water, hose-directed water and damage from external ice formation.
- 4X......Indoor or outdoor use primarily to provide a degree of protection against corrosion, windblown dust and rain, splashing water, hose-directed water and damage from external ice formation.
- 5.....Indoor use primarily to provide a degree of protection against settling airborne dust, falling dirt, and dripping noncorrosive liquids.
- 6Indoor or outdoor use primarily to provide a degree of protection against hose-directed water, and the entry of water during occasional temporary submersion at a limited depth and damage from external ice formation.
- 6P......Indoor or outdoor use primarily to provide a degree of protection against hose-directed water, the entry of water during prolonged submersion at a limited depth and damage from external ice formation.
- 12
- 12K.....Indoor use primarily to provide a degree of protection against circulating dust, falling dirt, and dripping noncorrosive liquids.
- 13......Indoor use primarily to provide a degree of protection against dust, spraying of water, oil, and noncorrosive coolant.

UL/NEMA Rating	Nearest Equivalent IP Code
1	IP 20
2	IP 22
3 & 3S	IP 55
3R	IP 24
4 & 4X	IP 66
5	IP 53
6	IP 67
6P	IP 68
12, 12K & 13	IP 54
	equivalents to types 7, 8, 9, 10, or 11

IEC enclosure protection requirements are defined in IEC 60529, Degree of Protection Provided by Enclosures (IP Code). This standard defines protection against hazardous contact by personnel and by entry of solids and liquids. Requirements for protection against corrosion and other in-use conditions are covered by the IEC standard for the overall product or by requirement specified by the user.

> Within this context, Hexseals® and E-Seels® would have the following Maximum IP Rating:

Hexseals® and E-Seels® for:	UL Recognized Ratings (to Std UL 50)*	IP Rating*
Toggle Boots	Types 1, 2, 3, 4, 4X 5, 6, 6P, 12, 12K, 13	IP 66 / IP 68
Pushbutton Boots	Types 1, 2, 3, 4, 4X 5, 6, 6P, 12, 12K, 13	IP 66 / IP 68
Rocker Switch Boots	Types 1, 2, 3R, 5, 12, 12K, 13	IP 55

A dual IP code rating indicates protection against both water jets and water submersion. Rating a product for water immersion ("7" or "8" second digit) does NOT guarantee compliance against water jets from equipment hose down or equal in-use conditions.

*These ratings are based on standardized tests. APM recommends that the user review the actual installation for product suitability. APM welcomes the opportunity to work with the user to assist in finding the most cost-effective sealing solution.

	II	P COD	E	
Т	IEC 60529 DEGREES OF ACCESS O HAZARDOUS PARTS, CHARACTERISTIC NUMERAL	IEC 60529 Degrees of protection Against water ingress, Second characteristic numer/		
Firs	t Characteristic Numeral: With Respect to		Seco	nd Characteristic Numeral: With Respect to the
IP	Solid Foreign Objects		IP	Harmful Ingress of Water
0	Non-protected		0	Non-protected
1	Protected against solid foreign objects ≥ 50 mm		1	Protected against vertically falling water drops
2	diameter Protected against solid foreign objects ≥ 12.5 mm		2	Protected against vertically falling water drops when enclosure tilted up to 15°
3	diameter Protected against solid		3	Protected against spraying water
	foreign objects $\ge 2.5 \text{ mm}$ diameter		4	Protected against splashing water
4	Protected against solid		5	Protected against water jets
	foreign objects ≥ 1.0 mm diameter		6	Protected against powerful water jets
5	Dust-protected (Dust shall not penetrate in quantity to interfere with satisfactory operation of the apparatus		7	Protected against the effects of temporary immersion in water
	or to impair safety)		8	Protected against the effects of continuous
6	Dust-tight (No ingress of dust)			immersion in water

Toggle Switch Boots

HEXSEAL® and E-SEEL® toggle switch boots are molded from a high tear-strength silicone rubber (other materials available for specific environments) bonded to a built-in mounting nut. Each encloses the base of the protruding switch bushing and forms a watertight and dust-tight seal against the front panel surface.

SPECIFICATIONS

MaterialHEXSEALS: Silicone rubber conforms to A-A-59588, Class 3B, GR 50 (unless otherwise specified). E-SEELS: Silicone rubber polymer type ASTM D 1418
Mounting NutHEXSEALS: Brass, nickel-plated E-SEELS: Brass, black-oxide
Temperature RangeHEXSEALS: -94°F to +400°F (-70°C to +204°C) E-SEELS: -80°F to +400°F (-62°C to +204°C)
Enclosure ProtectionNEMA/UL/ULC Types 1, 2, 3, 3S, 3R, 4, 4X, 6P, 12, 13; IEC IP66/IP68
Pressure RangeExceeds 15 psi internal and 1500 psi external (N5032B: 10 psi)
Operational Life100,000 actuations (minimum)
Shelf LifeExcess of 25 years
Resistant toSalt spray, sunlight, ozone, weather, fungus, and most acids and lubricating oils
Military Specs*Most HEXSEALS meet MIL-DTL-5423. (See listing on page 6)
Agency RecognitionUL & ULC Recognized Component to UL Std. 50
InstallationPlease see installation instructions on page 19

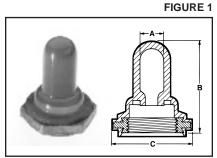
*APM's policy is to manufacture our HEXSEAL® sealing boots as defined by the requirements of MIL-Spec MIL-DTL-5423 which we regard as the standard for the switch, circuit breaker and potentiometer industry. These requirements were formulated based on our original patent.

FIGURE 2

FIGURE 3

HOW TO ORDER

Specify APM boot part number and, if necessary, the appropriate bushing adaptor part number (please see page 19).



Size	Above Bushing	or	I.D.		ight		at	Part Number	Part Number
	(in.)	in.	mm	in.	mm	in.	mm		
¹ /4-40NS-2B	.31	.104	2.64	.422	10.72	.375	9.58	M5423/04-01	N-5030
¹ /4-40NS-2B	.37	.062	1.53	.500	12.70	.375	9.52	M5423/05-01	N-5030L†
¹ /4-40NS-2B	.28	.062	1.58	.390	9.91	.375	9.52	M5423/05-02	N-5030R
¹ /4-40NS-2B	.50	.062	1.58	.594	15.08	.375	9.52	—	N-5030S
¹⁵ /32-32NS-2B	.66	.219	5.55	.844	21.44	.625	15.88	M5423/01-01	N-1030
¹ /2-32NS-2B	.66	.219	5.55	.844	21.44	.625	15.88	—	N-1030 ¹ /2-32
¹⁵ /32-32NS-2B	.71	.219	5.55	.937	23.81	.625	15.88	_	C1131/27

Full-Toggle Boot with Integral Secondary Inner Seal – IP66/68 Rated

Operator

Chamber

Single

Piece

Nautilus Design

*Other colors available. Please consult factory. †Material conforms to A-A-59588 Gr. 25

RoHS

Α

Compliant

Max.

Toggle

Full-Toggle Boots (with constant I.D.) – IP66/68 Rated

Figure 2

Figure 3

. Gray

٠ Gray Black

HEXSEAL® & E-SEEL® Silicone

Rubber Boot

Molded-in Mounting Nut*

MOUNTING HOLE

Switch Housing

*For I.Q. Surround-Nut option, see back cover.

For metric sizes, see page 20.

APM

Secondary Inner

Seal (as shown)

Panel Sealing **Rib** (eliminates need for O-ring)

Switch

Housing

Panel

Figure 1

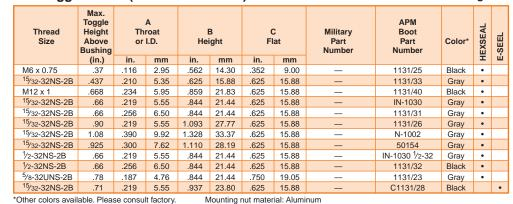
HEXSEAL E-SEEL

Color

Gray •

Gray .

Gray . • Gray





Half-Toggle Boots (toggle actuator protrudes) – IP66/68 Rated

Toggle Α в С APM Diameter Military HEXSEA Throat Flat Height Boot E-SEEL Thread Accom-Part Color' or I.D. Part Size modated Number Number (in.) in. in. mm in. mm mm 1/4-40NS-2B M5423/11-01 .062-.188 .047 1.19 .250 6.35 .375 9.53 N-5032B++ Gray . 15/32-32NS-2B 115-.240 .109 2.77 .437 11.10 .625 15.88 M5423/02-01 N-1030B Gray 1/2-32NS-2B 115-.240 .109 2.77 .437 11.10 .625 15.88 N-1030B¹/2-32 Gray 15/32-32NS-2B 11.10 C1132/20 Black .115-.240 .109 2.77 .437 .625 15.88

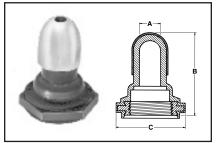
*Other colors available. Please consult factory

DIMENSIONS FOR REFERENCE ONLY. Current dimensional drawings can be viewed on our website and CAD drawings can also be downloaded.



FIGURE 4

Armored Full Toggle Boots - IP66/68 Rated



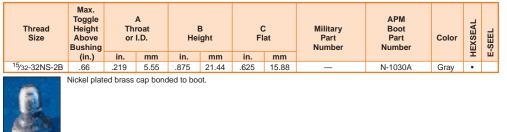
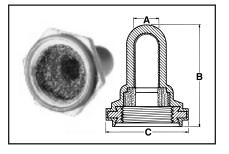


FIGURE 5



EMI/RFI Sh	nielded	Full	Togg	le Bo	ots –	IP66	/68 R	ated		F	igur	re 5
Thread Size	Max. Toggle Height Above Bushing	or	oat	E Hei		(Fl		Military Part Number	APM Boot Part Number	Color*	HEXSEAL	E-SEEL
	(in.)	in.	mm	in.	mm	in.	mm					
¹ /4-40NS-2B	.36	.062	1.58	.500	12.70	.375	9.52	_	N-5030L RFI	Gray	•	
¹⁵ /32-32NS-2B	.66	.219	5.55	.844	21.44	.625	15.88	M5423/01-02	IN-1030 RFI	Gray	•	
¹ /2-32NS-2B	.66	.219	5.55	.844	21.44	.625	15.88	_	IN-1030 RFI 1/2-32	Gray	•	
¹ /4-40NS-2B	.28	.062	1.58	.390	9.90	.375	9.52	_	N-5030R RFI	Gray	•	
¹ /4-40NS-2B	.50	.062	1.58	.594	15.08	.375	9.52	_	N-5030S RFI	Gray	•	

*Other colors available. Please consult factory

60064

All standard EMI/RFI boots feature a knitted Monel shield. RFI/EMI shielded boots have an operational life of 15,000 actuations (minimum)

FIGURE 5a

Sealed Switch Panel Cut-Out Sealing Bushing – IP66/68 Rated

60225

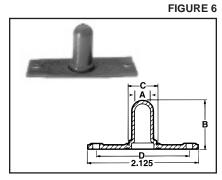
A ৰ

APN Washer Thickness Part Conforms to* Colo Bushing Numb Meets MIL-B-5423/16-01, 0.677" 0.660" 60064 0.120" 15/32-32 Gray MS25196, UL & ULC 60225 0.105" **Recognized Component**

*APM's policy is to manufacture our HEXSEAL® sealing boots as defined by the requirements of MIL-Spec MIL-DTL-5423 which we regard as the standard for the switch, circuit breaker and potentiometer industry. These requirements were formulated based on our original patent.

SEE PAGE 16 FOR FULL DETAILS

Back-of-Panel Mounted Toggle Switch Boots



Full Toggle Boot

			-	Dist Betv) ance veen Holes	Wic	łth	(Clear Boot Dian	Hole	Military Part Number	APM Boot Part Number	Color*	HEXSEAL	SEEL	
in	inch mm inch mm inch m						inch	mm	inch	mm				т	ш
.3	315	7.91	.938	23.82	1.813	46.04	.750	19.05	.510	12.95	—	2030	Gray	•	
*Other colors available. Please consult factory.															

Half Toggle Boot (Toggle Actuator Protrudes)

11

/ Thr or ∣	roat	mm inch mn 2.38 .500 12.7		Dista Betw Mtg. I	ance veen	Wic	ith		ance Hole	Military Part Number	APM Boot Part Number	Color*	HEXSEAL	-SEEL
inch			mm	inch mm inc		inch	mm	inch	mm				Ξ.	ш
.093	2.38			46.04	.750 19.05		.510	12.95	M5423/03-01	2030B	Gray	•		
*Other co	Other colors available. Please cons			ult factory										



B D

DIMENSIONS FOR REFERENCE ONLY.

Current dimensional drawings can be viewed on our website and CAD drawings can also be downloaded

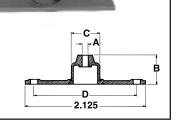


FIGURE 7

www.apmhexseal.com

Figure 7

Figure 6

Figure 4

Figure 5a

Sealing Boots for Pushbutton-Actuated Switches

HEXSEAL® and E-SEEL® pushbutton boots are molded from a high tear-strength silicone rubber bonded to a built-in mounting nut (other materials available for specific environments). Each encloses the base of the protruding switch bushing and forms a watertight and dust-tight seal against the front panel surface.

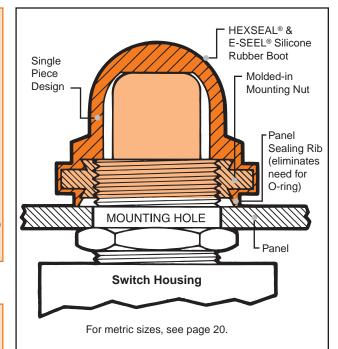
SPECIFICATIONS

Material	.HEXSEALS: Silicone rubber conforms to A-A-59588, Class 3B, Grade 50 unless otherwise specified. E-SEELS: Silicone rubber polymer type ASTM D1418
Mounting Nut	.HEXSEALS: Brass, nickel-plated E-SEELS: Brass, black-oxide
Temperature Range	HEXSEALS: -94°F to +400°F (-70°C to +204°C) E-SEELS: -80°F to +400°F (-62°C to +204°C)
Enclosure Protection	NEMA/UL/ULC Types 1, 2, 3, 3S, 3R, 4, 4X, 6P, 12, 13; IEC IP66/IP68
Pressure Range	.Exceeds 15 psi internal and 1500 psi external
Operational Life	100,000 actuations (minimum)
Shelf Life	Excess of 25 years
Resistant to	Salt spray, sunlight, ozone, weather, fungus, and most acids and lubricating oils
Military Specs*	Most HEXSEALS meet MIL-DTL-5423. (See listing on page 6)
Agency Recognition.	UL & ULC Recognized Component to UL Std. 50
Installation	.Please see installation instructions on page 19

*APM's policy is to manufacture our HEXSEAL® sealing boots as defined by the requirements of MIL-Spec MIL-DTL-5423 which we regard as the standard for the switch, circuit breaker and potentiometer industry. These requirements were formulated based on our original patent.

HOW TO ORDER

Specify APM boot part number and, if necessary, the appropriate bushing adaptor part number (please see page 19).



Military

Part

Number

SCL6303A-03

M5423/10-01

APM Boot

Part Number

1231/17

N5045

N5040G

1231/32

FIGURE 8 Full Pushbutton Boots - IP66/68 Rated Max. Plunger

Height

mm

3 00 226

4.76 .297

5.16 .313

inch

118

.188

.203

.453 11.51

Thread

Size

8-40 NS-2B

8-40 NS-2B

1/4-32NS-2B

1/4-32NS-2B

Α

inch mm

531

5 70

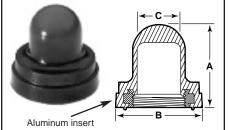
7.54 .250

7.94

13.49

FIGURE

FIGURE 10



	1⁄4-40NS-2B	.141	3.57	.313	7.94	.375	9.53	.188	4.76	M5423/10-03	N5040	Gray	•	
	1/4-40NS-2B	.203	5.16	.313	7.94	.375	9.53	.188	4.76	M5423/10-02	N5040R	Gray	•	
	¹ /4-40NS-2B	.344	11.51	.531	13.49	.375	9.53	.125	3.18	—	1231/31	Gray	•	
	5/16-32UNEF-2B	.212	5.41	.359	9.13	.437	11.11	.156	3.97	—	1231/27	Gray	•	
	³ /8-27NS-2B	.545	13.80	.653	16.60	.500	12.70	.300	7.60	—	1231/8	Gray	•	
	³ /8-32NEF-2B	.545	13.80	.653	16.60	.500	12.70	.300	7.60	—	1231/35	Clear	•	
	7/16-28UNEF-2B	.438	11.11	.719	18.26	.625	15.88	.422	10.72	_	NC3030 7/16-28	Clear	•	
9	⁷ /16-32UN-2B	.438	11.11	.719	18.26	.625	15.88	.422	10.72	—	NC3030 7/16-32	Gray	•	
Ľ.	¹⁵ /32-32NS-2B	.281	7.14	.547	13.89	.625	15.88	.422	10.72	M5423/07-01	N3030	Gray	•	
	¹⁵ /32-32NS-2B	.281	7.14	.547	13.89	.625	15.88	.422	10.72	M5423/07-11	N3030-2513	Clear	•	
	¹⁵ /32-32NS-2B	.438	11.11	.719	18.26	.625	15.88	.422	10.72	M5423/07-02	NC3030	Gray	•	
	¹⁵ /32-32NS-2B	.438	11.11	.719	18.26	.625	15.88	.422	10.72	M5423/07-12	NC3030-2513	Clear	•	
	1/2-32NS-2B	.281	7.14	.547	13.89	.625	15.88	.422	10.72	M5423/07-03	NH3030	Gray	•	
	1/2-32NS-2B	.188	4.76	.547	13.89	.625	15.88	.422	10.72	M5423/07-05	NH3030S	Gray	•	
	¹ /2-32NS-2B	.469	11.91	.734	18.65	.625	15.88	.422	10.72	_	NC3030H	Gray	•	
	5/8-24NEF-2B	.281	7.14	.609	15.48	.750	19.05	.515	13.10	M5423/07-04	N3040	Gray	•	
	¹⁵ /32-32NS-2B	.281	7.14	.547	13.89	.625	15.88	.422	10.72	—	C1231/41	Black		•
	¹⁵ /32-32NS-2B	.438	11.11	.719	18.26	.625	15.88	.422	10.72	_	C1231/42	Black		•
											IP66/68 Rate	d Fig	ur	e 9
														_

в

Flat

6.35

9.53

9.53

inch mm

250 6.35

.375

.375

I.D.

mm

3 18

3.18

4.76

3.18

inch

125

.120

.188

.125

Thread Size		Plunger ight		A		B .D.		C D.	Military Part	APM Boot Part Number	Color*	HEXSEAL	E-SEEL
0126	inch	mm	inch	mm	inch	mm	inch	mm	Number	i art Number		뽀	й
³ /8-27NS-2B	.330	8.38	.609	15.48	.641	16.27	.320	8.11	—	1221/12	Gray	•	
¹⁵ /32-32NS-2B	.400	10.14	.719	18.26	.766	19.45	.375	9.53	—	1221/15	Gray	•	
³ /8-24NF-2B	.330	8.38	.609	15.48	.641	16.27	.320	8.11	—	C1221/22	Clear		•
³ /8-27NS-2B	.330	8.38	.609	15.48	.641	16.27	.320	8.11	—	C1221/21	Black		•
³ /8-27NS-2B	.330	8.38	.609	15.48	.641	16.27	.320	8.11	—	C1221/21 4	Clear		•
³ /8-32NEF-2B	.330	8.38	.609	15.48	.641	16.27	.320	8.11	—	C1221/23	Clear		•

Mounting nut materia	ıl: Alumir	num								IP66/68 Rated	l Figu	ire	10
Thread Size		lunger ght		A		B lat		C D.	Military Part	APM Boot Part Number	Color*	IEXSEAL	SEEL
Size	inch	mm	inch	mm	inch	mm	inch	mm	Number	Part Number		포	щ
⁷ /16-28UNEF-2B	.313	7.94	.797	20.24	.625	15.88	.344	8.73	_	NC3030FL 7/16-28	Gray	•	
⁷ /16-32UN-2B	.313	7.94	.797	20.24	.625	15.88	.344	8.73	—	NC3030FL 7/16-32	Gray	•	
¹⁵ /32-32NS-2B	.313	7.94	.797	20.24	.625	15.88	.344	8.73	—	NC3030FL	Gray	•	

*Other colors available. Please consult factory.

DIMENSIONS FOR REFERENCE ONLY. Current dimensional drawings can be viewed on our website and CAD drawings can also be downloaded.



Figure 8

HEXSEAL

•

Colo

Gray •

Gray

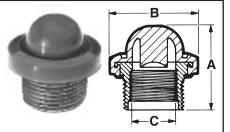
Gray ٠

Gray • E-SEEL

www.apmhexseal.com



FIGURE 11 Panel-Mounted Full Pushbutton Boots - IP66/68 Rated



Outside Thread	Bus	nger- hing ight		A		B .D.	C Inside Thread	Military Part	APM Boot Part Number	Color*	HEXSEAL	E-SEEL
	inch	mm	inch	mm	inch	mm		Number			Ξ	ய்
⁵ /8-27NS-2A	.438	11.12	.844	21.44	.875	22.23	¹ /2-32NS-2B	M5423/06-01†	3070	Gray	•	
5/8-24NEF-2A	.438	11.12	.844	21.44	.875	22.23	¹ /2-32NS-2B	M5423/06-03	3073	Gray	•	
⁵ /8-27NS-2A	.688	17.47	.844	21.44	.875	22.23	¹ /2-32NS-2B	M5423/06-02†	3075	Gray	•	
⁵ /8-24NEF-2A	.688	17.47	.844	21.44	.875	22.23	¹ /2-32NS-2B	M5423/06-04	3077	Gray	•	
*Other colors availab	le. Pleas	e consu	It factor	v. †Inacti	ve for r	new desi	ans.					

FIGURE 12 Half-Pushbutton Boots (Pushbutton Actuator Protrudes) – IP66/68 Rated Figure 12

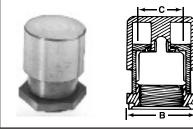
Thread Size	Hei	A ight		B lat		C oat	Military Part	APM Boot Part Number	Color*	HEXSEAL	SEEL
0126	inch	mm	inch	mm	inch	mm	Number	i art Number		Ξ	й
⁷ /16-28NS-2B	.547	13.89	.625	15.88	.250	6.35	—	N3030B 7/16-28	Clear	•	
⁷ /16-32UN-2B	.547	13.89	.625	15.88	.250	6.35	—	N3030B 7/16-32	Clear	•	
¹⁵ /32-32NS-2B	.547	13.89	.625	15.88	.250	6.35	—	N3030B	Clear	•	
¹ /2-32NS-2B	.547	13.89	.625	15.88	.250	6.35	—	NH3030B	Clear	•	

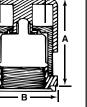
*Other colors available. Please consult factory

FIGURE 13 Armored Pushbutton Boots - IP66/68 Rated

Figure 13

Figure 11





R

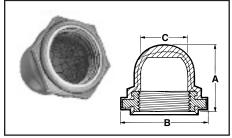
Thread Size		nger ight		A		B Flat		C D.	Military Part	APM Boot Part Number	Color	IEXSEAL	E-SEEL
3126	inch	mm	inch	mm	inch	mm	inch	mm	Number	Fait Number		뽀	щ
¹⁵ /32-32NS-2B	.438	11.11	.984	25.00	.750	19.05	.422	10.72	_	1238/1 SS	++	•	
¹⁵ /32-32NS-2B	.438	11.11	.984	25.00	.750	19.05	.422	10.72	_	1238/5* SS	++	•	
*P/N 1238/5 features a 1 ¹ /4" diameter actuator button.													

++Stainless steel housing with silicone boot



FIGURE 14 EMI/RFI Shielded Full Pushbutton Boots - IP66/68 Rated

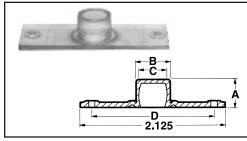
Figure 14



Thread Size		nger ight		A		B lat		C D.	Military Part	APM Boot Part Number	Color*	HEXSEAL	SEEL
3120	inch	mm	inch	mm	inch	mm	inch	mm	Number	Fait Number		Ξ	ш
¹⁵ /32-32NS-2B	.281	7.14	.547	13.89	.625	15.88	.422	10.72	M5423/07-06	N3030RFI	Gray	•	
¹⁵ /32-32NS-2B	.438	11.11	.719	18.26	.625	15.88	.422	10.72	M5423/07-07	NC3030RFI	Gray	•	
¹ /2-32NS-2B	.281	7.14	.547	13.89	.625	15.88	.422	10.72	M5423/07-08	NH3030RFI	Gray	•	
¹ /2-32NS-2B	.188	4.76	.547	13.89	.625	15.88	.422	10.72	M5423/07-10	NH3030SRFI	Gray	•	
5/8-24NEF-2B	.281	7.14	.609	15.48	.750	19.05	.516	13.10	M5423/07-09	N3040RFI	Gray	•	
¹ /2-32NS-2B	.469	11.91	.734	18.65	.625	15.88	.422	10.72	—	NC3030HRFI	Gray	•	
Other colors available. Please consult factory.													

All standard EMI/RFI boots feature a molded knitted Monel shield. EMI/RFI shielded pushbutton boots have an operational life of 15,000 actuations (minimum)

Back-of-Panel Mounted Pushbutton Boots



L

D 2.125

FIGURE 15 Full Pushbutton Boots

A Heigh	nt	E 0.	-	c	;		D ole itions	Width		Width Pa		Military Part Number	APM Boot Part Number	Color	HEXSEAL	E-SEEL
inch r	mm	inch	mm	inch	mm	inch	mm	inch	mm	Number			Ξ	й		
.906 23	3.02	.531	13.49	.453	11.51	1.813	46.04	.750	19.05	_	3050	Clear	٠			
.399 10	0.13	.438	11.11	.359	9.13	1.813	46.04	.750	19.05	_	3051	Clear	•			

www.apmhexseal.com

Military

Part

Number

APM Boot

Part Number

3050B

Part numbers in this group conform to A-A-59588 Gr. 50.

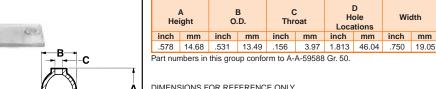
FIGURE 16 Half Pushbutton Boots (Pushbutton Actuator Protrudes)

Figure 16

HEXSEAL

E-SEEL

Figure 15



Current dimensional drawings can be viewed on our website and CAD drawings can also be downloaded.



Color

Clear ٠

DIMENSIONS FOR REFERENCE ONLY.



Indicator & Illuminated Pushbutton Switch Seals

HEXSEAL[®] indicator and lighted pushbutton switch boots are molded from RUBRGLAS[™], APM's proprietary transparent silicone rubber formulation, bonded to a threaded metal insert. Each encloses the base of the protruding indicator or lighted pushbutton switch bushing and forms a watertight and dust-tight seal against the front panel surface.

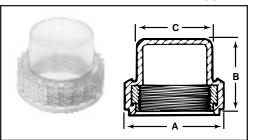


FIGURE 17 RUBRGLAS® Seals - IP66/68 Rated

IGURE 17	RUBRO	JLAS	° 3e	ais -	- 190	0/08	Rate	a				Figur	e 17
→	Three		Wi	A dth	E Hei	ght	C Boot	-	Fits Indicator Light #	Military Part	APM Boot Part Number	Color	HEXSEAL
			inch	mm	inch	mm	inch	mm		Number			Ξ
50i ∔ I	¹¹ /16-32	NS-2B	1.000	25.40	.750	19.04	.712	18.08	MS-25041	—	4082	Clear	•
ИП	¹¹ /16-32	NS-2B	1.000	25.40	1.000	25.40	.712	18.08	—	—	4086	Clear	•
	¹³ /16-32	NS-2B	1.125	28.58	.812	20.64	.843	21.43	—	—	4080	Clear	•
IL B	⁷ /8-32N	S-2B	1.125	28.58	.812	20.64	.858	21.79	—	—	4085	Clear	•
≣ ≨21	.850-241	NS-2B	1.125	28.58	.812	20.64	.838	21.28	—	—	4088	Clear	•
	00	RUE	RGLAS	S™ seals	have an	operati	onal life	of 30,00	0 actuations (mir	nimum),			
		and	a press	ure ratin	g of 15 j	osi interi	nal/exte	rnal.				RoHS	
	100	🚺 Note	e: See p	age 20 f	or exam	ple of cu	ustom de	esigned	seals for lighted p	oushbutton	switches.	Compliant	,
	9 . K.	DIM	ENSION	NS FOR	REFER	ENCE C	DNLY.					compnant	



Colorizing Incandescent Lamp Filters Available

APM HEXSEAL also offers a broad range of silicone colorizing filters for miniature incandescent lamps. These easy-to-install filters turn a white/clear lamp into a colored indicator. Ask for SiliKrome® catalog SK100.

Handset Switch Boots

Ideal for wireless communications applications, HEXSEAL® handset switch boots are engineered to rugged specifications, withstanding a minimum of half a million actuations.



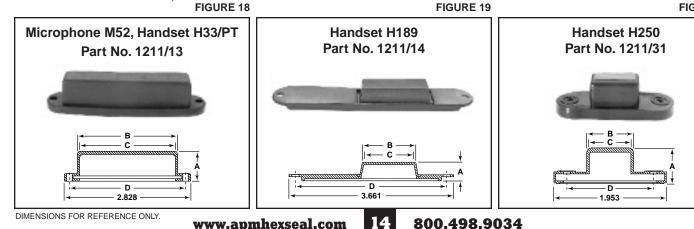
SPECIFICATIONS

Material: Boot: Silicone rubber. Conforms to A-A-59588 Gr. 50 Temperature Range: -94°F to +400°F (-70°C to +204°C) Shelf Life: Excess of 25 years. Operational Life: 500,000 actuations, minimum. Resistant to: Salt spray, weather, sunlight, ozone and most acids Military Specifications*: Most Hexseal products meet MIL-DTL-5423. For listing, see page 6.

*APM's policy is to manufacture our HEXSEAL® sealing boots as defined by the requirements of MIL-Spec MIL-DTL-5423 which we regard as the standard for the switch, circuit breaker and potentiometer industry. These requirements were formulated based on our original patent.



FIGURES 18, 19 & 20 DESCRIPTION	A	A	E	3		;) ble tions	Wio	ith	Military Part Number	APM Part Number	Color*	EXSEAL	
	inch	mm	inch	mm	inch	mm	inch	mm	inch	mm		Number		Ξ	
Microphone M52, Handset H33/PT	.652	16.5	2.248	57.1	2.148	54.5	2.594	66.0	.612	15.5	M5423/15-01	1211/13	Gray	•	
Handset H189	.406	10.4	1.300	33.0	1.250	31.7	3.380	85.9	.700	11.3	M5423/15-02	1211/14	Black	•	
Handset H250	.576	14.6	.808	20.5	.718	18.2	1.500	38.0	.687	17.5	M5423/15-03	1211/31	Black	•	
Other colors available. Please consult factory	/.														۰.



www.apmhexseal.com

800.498.9034

FIGURE 20

Rotary Shaft Seals for Switches & Potentiometers

HEXSEAL® and E-SEEL® rotary shaft seals are molded from a high tear-strength silicone rubber (other materials available for specific environments) bonded to a built-in mounting nut. Each seal surrounds the rotary shaft and forms a watertight and dust-tight seal against the shaft and front panel surface.

SPECIFICATIONS

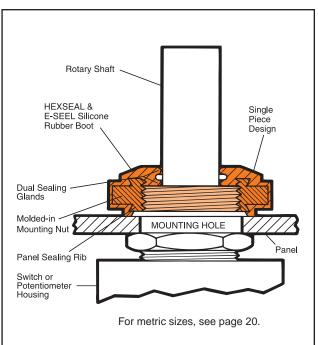
MaterialHEXS	SEALS: Silicone rubber conforms to A-A-59588,
Class	3B, Gr. 60 unless otherwise specified.
E-SE	ELS: Silicone rubber polymer type ASTM D1418
Mounting NutHEXS	SEALS: Brass, nickel-plated
E-SE	ELS: Brass, black-oxide
Temperature RangeHEXS	SEALS: -94°F to +400°F (-70°C to +204°C)
E-SE	ELS: -80°F to +400°F (-62°C to +204°C)
Enclosure ProtectionNEM	A/UL/ULC Types 1, 2, 3, 3S, 3R, 4, 4X, 6P, 12, 13;
IEC I	P66/IP68
Pressure RangeExce	eds 15 psi internal and 1500 psi external
Operational Life100,0	00 actuations (minimum)
Shelf LifeExces	ss of 25 years
Resistant toSalt s	pray, sunlight, ozone, weather, fungus, and most
acids	and lubricating oils
Military Specs*Most	HEXSEALS meet MIL-DTL-5423. (See listing on page 6)
Agency Recognition UL &	ULC Recognized Component to UL Std. 50
InstallationPleas	e see installation instructions on page 19

*APM's policy is to manufacture our HEXSEAL® sealing boots as defined by the requirements of MIL-Spec MIL-DTL-5423 which we regard as the standard for the switch, circuit breaker and potentiometer industry. These requirements were formulated based on our original patent.

HOW TO ORDER

È

Specify APM boot part number and, if necessary, the appropriate bushing adaptor part number (please see page 19).



Rotary Shaft Seals – IP66/68 Rated FIGURE 21

.250

6.35

Figure 21 С Military в APM Boot HEXSEA E-SEEL Thread Size** Shaft Size Height Flat Part Colo Part Number inch mm inch mm inch mm Number 1/4-28NF2B 125 3.18 .219 5 56 .375 9 53 $N9042 \times \frac{1}{8}$ Gray • 1/4-32NEF-2B 125 3.18 .219 5.56 .375 9.53 M5423/09-03 N9040 x ¹/8 Gray • 3/8-32NEE-2B 125 3 18 219 5 56 500 12 70 M5423/09-01 N9030 x ¹/8 Gray • 3/8-32NEF-2B 188 4.78 .219 5.56 .500 12.70 N9030 x ³/16 Gray • 3/8-32NEF-2B 250 6.35 .219 5.56 .500 12.70 M5423/09-02 N9030 x ¹/4 Gray . Gray 3/8-32NEF-2B .250 6.35 .359 9.12 .500 12.70 N9033 x 1/4 ٠ ¹⁵/32-32NS-2B .250 6.35 .219 5.56 .625 15.88 M5423/09-04 N9060 x ¹/4 Gray • ¹/2-32NS-2B 6.35 5.56 .625 15.88 M5423/09-06 N9063 x ¹/4 ٠ 250 .219 Gray 5/8-24NEF-2B 375 9.53 .219 5 56 750 19.05 M5423/09-05 N9065 x 3/8 Gray • ⁵/8-24NEF-2B 19.05 N9065 x ¹/2 500 12.70 .219 5.56 750 Gray • ³/8-32NEF-2B

.500

12.70

.219 *Other colors available. Please consult factory. **Metric thread sizes available; consult factory.

5.56

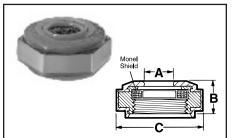
FIGURE 22 RFI/EMI Shielded Rotary Shaft Seals – IP66/68 Rated

Figure 22

•

Black

C1332/40



Thread Size**		A t Size		B ight		C lat	Military Part	APM Boot Part Number	Color*	HEXSEAL	i
	inch	mm	inch	mm	inch	mm	Number	Fait Nulliber		뽀	
¹ /4-32NF2B	.125	3.18	.219	5.56	.375	9.53	M5423/09-09	N9040 x ¹ /8 RFI	Gray	•	Т
³ /8-32NEF-2B	.125	3.18	.219	5.56	.500	12.70	M5423/09-07	N9030 x ¹ /8 RFI	Gray	•	Т
³ /8-32NEF-2B	.250	6.35	.219	5.56	.500	12.70	M5423/09-08	N9030 x ¹ ⁄4 RFI	Gray	•	Т
³ /8-32NEF-2B	.250	6.35	.359	9.12	.500	12.70	M5423/09-14	N9033 x ¹ /4 RFI	Gray	•	T
¹⁵ /32-32NS-2B	.250	6.35	.219	5.56	.625	15.88	M5423/09-10	N9060 x ¹ /4 RFI	Gray	•	Т
5/8-24NEF-2B	.375	9.53	.219	5.56	.750	19.05	M5423/09-11†	N9065 x ³ /8 RFI	Gray	•	Т
¹ /2-32NS-2B	.250	6.35	.219	5.56	.625	15.88	M5423/09-12	N9063 x ¹ /4 RFI	Gray	•	Т
1/4-28NF-2B	.125	3.18	.219	5.56	.375	9.53	—	N9042 x ¹ /8 RFI	Gray	•	Т
³ /8-32NEF-2B	.125	3.18	.531	13.49	.625	15.88	—	NLK9030 x ¹ /8 RFI	Gray	•	Т
³ /8-32NEF-2B	.250	6.35	.531	13.49	.625	15.88	_	NLK9030 x ¹ /4 RFI	Gray	•	T

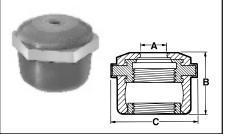
All Standard RFI/EMI boots feature knitted Monel wire shields.

FIGURE 23 Locking Rotary Shaft Seals – IP66/68 Rated

Lock Nut в С Military APM Boot HEXSEAL Shaft Size Height Flat O.D. Part E-SEEL Thread Size Part Number Number inch mm inch mm inch mm inch mm Color* 1/4-32NS-2B .500 12.70 .500 12.70 .344 8.74 NLK9040 x ¹/8 .125 3.18 Gray ٠ ³/8-32NS-2B NLK9030 x ¹/8 .531 13.49 .625 15.88 .469 .125 3.18 11.91 Grav • ³/8-32NS-2B NLK9030 x 1/4 15.88 .250 6.35 .531 13.49 .625 .469 11.91 Gray

*Other colors available. Please consult factory





DIMENSIONS FOR REFERENCE ONLY.

Current dimensional drawings can be viewed on our website and CAD drawings can also be downloaded.



800.498.9034

Figure 23

Bushing Seals for Sealed Switch Panel Mounting Hole

Protect Against & Prevent Seepage/Leakage Through Switch Panel Cutout

These reusable self-sealing washers are designed for use with popular sealed switches and circuit breakers. While such sealed switches are designed to tolerate hostile environments (such as salt spray, wash-downs, lubricating fluids, weather, dust and other contaminants) that may compromise reliable switch operation, *they typically do not seal the panel cutout in which they are mounted*. Hence, these same contaminants may "leak past" the bushing through the panel cutout causing equipment/system failures.

Designed to prevent such leakage, each is fabricated from a stainless steel washer with a bonded high-tear strength silicone rubber sealing ring. The soft resilient ring conforms to the panel surface to seal out harmful contaminants.

SPECIFICATIONS

Material

conforms to A-A-59588 GR. 50
(both sides P/N 60064;
one side only P/N 60225)
Temperature Range94°F to +400°F (-70°C to +204°C)
MountingEither Front or Behind Panel
Shelf LifeIn excess of 25 years
Resistant toSalt spray, sunlight, ozone, weather, fungus,
and most acids and lubricating oils
Agency RecognitionUL-Recognized Component to UL Std. 50,
Types 1, 2, 3(R)(S), 4(X), 6, 12 & 13. UL
Recognition also includes compliance with
Canadian National Standards.

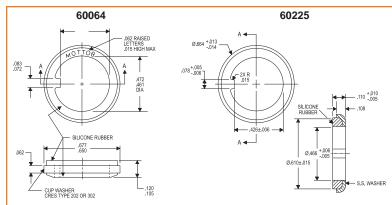
HOW TO ORDER

Specify selected APM boot part number shown in chart below.

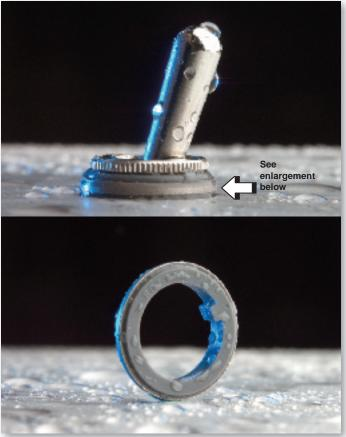
APM Part Number	Compatible Switch Bushing	washer	Washer Thickness	Color	Conforms to*
60064 60225	15/32-32	<u>0.677"</u> 0.660"	<u>0.120"</u> 0.105"	Gray	Meets MIL-DTL-5423/16-01, MS25196, UL & ULC Recognized

*APM's policy is to manufacture our HEXSEAL® sealing boots as defined by the requirements of MIL-Spec MIL-DTL-5423 which we regard as the standard for the switch, circuit breaker and potentiometer industry. These requirements were formulated based on our original patent.

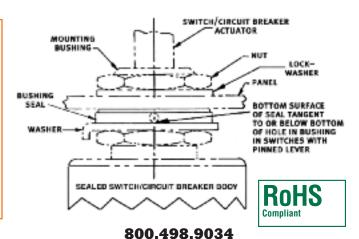
Note: Where the possibility of build up of ice, dirt or other contaminants can accumulate in the toggle breaker external actuating mechanism, we recommend using a full or half silicone sealing boot which will protect the actuator mechanism and keep it operating smoothly, and its perimeter seal will protect the mounting hole from potential seepage.



- Seals the panel cutout in which the circuit breaker is mounted, protecting behind-panel components from dirt/moisture. No O-ring required.
- Reusable in the event the switch or circuit breaker fails and replacement is needed.
- Easy to install without the need for special tools, sealing compounds, sealing tapes, et al.
- Does not compromise switch or circuit breaker performance.
- Meets stringent Military, UL and Canadian National Standards regarding environmental requirements for electrical enclosures.
- UL Recognized for Type 4X & Type 6 enclosure protection.
- Meets IEC IP66/68 enclosure protection



Visit our website for dimensional drawings and to download CAD drawings.



www.apmhexseal.com

Rocker Switch Boots

E-SEEL[®] (Rock-R-Seel[™]) rocker switch boots are molded from RUBRGLAS[™] — APM's proprietary high tear-strength, transparent silicone rubber. These durable and flexible boots seal out dust, dirt, and moisture … without compromising switch operability, position status viewing or legend visibility. Each is designed to fully enclose the switch bezel, while our unique molded-in "panel sealing rib" forms a watertight and dust-tight seal against the front panel surface.

SPECIFICATIONS

Material: APM RUBRGLAS[™] (transparent silicone rubber), polymer type, ASTM D1418
 Temperature Range: -80°F to +400°F (-62°C to +204°C)
 Operational Life: 50,000 actuations (minimum)
 Resistant to: Salt spray, sunlight, ozone, weather, fungus, and most acids and lubricating oils
 Agency Recognition: Rock-R-Seels[™] are UL-Recognized Components for US & Canada to UL Std. 50, types 1, 2, 3R, 5, 12, 12K, 13
 Shelf Life: Excess of 25 years

HOW TO ORDER

Specify APM boot part number.

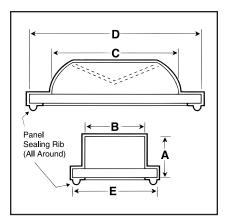
IP54 Rated

						Compatible with						
Photo #	E-SEEL Part #		4	E	3		c	I	D	E	:	These Rocker Switch Manufacturers
		in.	mm	in.	mm	in.	mm	in.	mm	in.	mm	(Partial List)
1	C1111/7	.359	9.13	.609	15.48	.937	23.81	1.703	43.26	.900	22.87	Consult Factory
2	C1113/62	.297	7.54	.797	20.24	.687	17.46	1.093	27.78	.968	24.61	Eaton/Arrow Hart - 2600 Series
3	C1113/63	.297	7.54	.406	10.32	.687	17.46	1.093	27.78	.515	13.10	Eaton/Arrow Hart - 2600 Series
4	C1113/66	.228	5.79	.348	8.84	.531	13.46	.750	19.05	.531	13.49	Carlingswitch #621
5	C1113/70	.297	7.54	.437	11.11	.875	22.23	1.218	30.96	.640	16.27	Carlingswitch RSC Series
6	C1113/71 C1113/80	.413 .560	10.49 14.22	.687 .750	17.46 19.05	1.046 1.375	26.59 34.92	1.327 1.750	36.51 44.45	.703 .900	17.86 22.86	Carlingswitch M Series Sensata R11 Eaton/Heinemann LC-1 Potter W-33 Carling LTI6
7	C1113/75	.413	10.49	.687	17.46	1.046	26.59	1.437	36.51	1.390	35.32	Carlingswitch M Series Sensata R21 Eaton/Heinemann LC-2
Not Shown	C1213/53 C1213/60	.312 .350	9.14 10.16	.700 1.000	19.81 21.08	.700 .820	19.81 21.08	1.120 1.120	29.21 29.21	.800 .800	23.11 23.11	Oslo S Series Oslo S Series

PHOTOS 1-7

5

6



DIMENSIONS FOR REFERENCE ONLY.

Current dimensional drawings can be viewed on our website and CAD drawings can also be downloaded.





17

Example: Carling Technologies M Series Rocker Actuator Switch with C1113/71 E-SEEL

www.apmhexseal.com



Economy Switch Seals

SNAPSEELS[®]

SNAPSEELS® combine economy with performance for more moderate temperature conditions and lower-demand commercial-grade applications. Each consists of a molded neoprene boot which snaps over a specially designed shouldered mounting nut. These inexpensive boots are an ideal way to protect switches and potentiometers against dust, dirt, grease and moderate amounts of moisture.

Pushbutton Boots

Part No. 1211/10 Pushbutton Height from panel: Up to 9/16" Pushbutton Diameter: Up to 1/4" Bushing Diameter: 15/32" maximum Part No. 1211/5 Pushbutton Height from panel: Up to 9/16" Pushbutton Diameter: Up to 1/4" Bushing Diameter: 3/8" maximum Part No. 1211/32 Pushbutton Height from panel: Up to 19/64"

Pushbutton Height from panel: Up to 19/64" Pushbutton Diameter: Up to 1/8" Bushing Diameter: 1/4" maximum

SPECIFICATIONS

Material: Boot: Neoprene. Color: Black (other materials and colors available on special order.) Temperature Range: -65°F to +300°F (-53°C to +148°C) Shelf Life: 2 years. Mounting Nut: Aluminum (see table below) Installation: A. Mount the switch using SNAPSEEL shouldered mounting nut. B. Press SNAPSEEL over switch actuator and snap over nut.

HOW TO ORDER

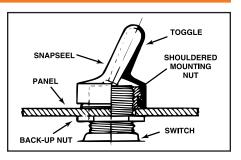
Select boot to fit switch type and dimensions. Choose shouldered mounting nut to mate with selected boot. **SEE TABLE BELOW FOR SHOULDERED MOUNTING NUT OPTION.** For example: When ordering a pushbutton boot PN 1211/10, also order its companion shouldered mounting nut P/N 2120/122/1.



Toggle Switch Boots

Part No. 1111/4 Bat Handle Height from panel: 7/8" Bat Handle Diameter: Up to 1/4" Bushing Diameter: 15/32" maximum Part No. 1111/9 Subminiature Toggle Boot Bat Handle Heights from panel: Up to 9/16" Bat Handle Diameter: Up to 1/8"



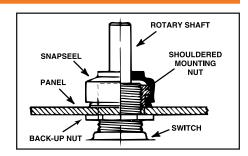


Rotary Shaft Boots Part No. 1312/7

Part No. 1312/7 Shaft Diameter: 1/4" nominal Bushing Diameter: 3/8" maximum Part No. 1312/8 Shaft Diameter: 1/8" nominal Bushing Diameter: 1/4" maximum

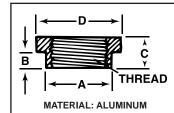
Bushing Diameter: 1/4" maximum





SNAPSEEL[™] Shouldered Mounting Nut Selection Chart

TO INSURE PROPER DESIGN FUNCTION, SNAPSEEL MUST BE USED WITH APM SHOULDER TYPE NUT (SEE CHART FOR SIZES). METRIC THREAD AVAILABLE ON REQUEST.



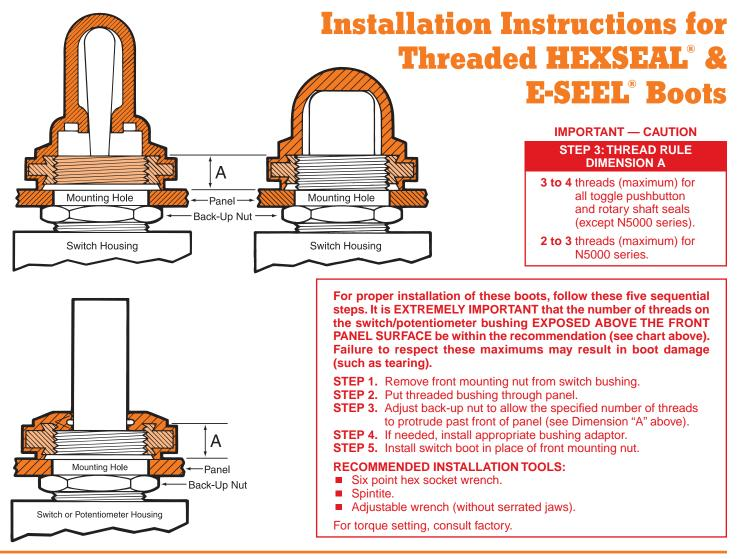
A	PM Part No.	Bushing	For use with	Dimensions			
(Sh	ouldered Nut)	Thread Size*	SNAPSEEL P/N	Α	В	С	D
:	2120/122/1	¹⁵ /32-32	1211/10, 1111/4	17/32"	³ /32"	¹¹ /64"	⁵ /8"
:	2120/122/2	³ ⁄8-27	1211/5, 1312/7	¹³ /32"	³ /32"	¹¹ /64"	1/2"
:	2120/122/3	³ ⁄8-32	1211/5, 1312/7	¹³ /32"	³ /32"	¹¹ /64"	1/2"
	2120/122/5 2120/122/6 2120/122/7 2120/122/9 2120/122/10	¹ /4-40 M6 x .75 10-48 ¹ /4-32 12-24	1211/32 1111/9 1312/8	⁹ /32"	³ ⁄64"	³ /32"	⁵ ⁄16"

*Other thread sizes available. Please consult factory.



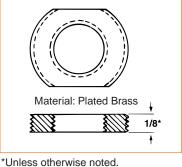






Threaded Bushing Adaptors

Inside (Bushing) Thread Size (Class 2B)	Outside (Boot) Thread Size (Class 2A)	APM Part Number
3/8-32	15/32-32	2500/1/5*
15/32-32	11/16-32	2500/1/7
1/2-32	11/16-32	2500/1/10
15/32-32	13/16-32	2500/1/8
1/2-24	13/16-32	2500/1/9
5/8-24	13/16-32	2500/1/11
5/8-24	7/8-32	2500/1/12
3/4-32	7/8-32	2500/1/13*
3/4-20	7/8-32	2500/1/14*



*5/32 thick. Additional sizes, including metric, available. Consult factory.

Learn more about our other standard and custom products ... Ask for these catalogs:



Circuit Breaker Boots Catalog CB



Custom Elastomeric Seals Catalog CM



Incandescent Lamp Colorizing Filters Catalog SK

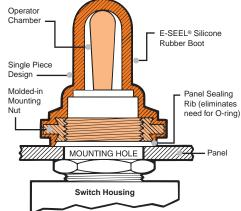


Self-Sealing Fasteners Catalog SF

METRIC Sizes for Toggle, Pushbutton and Rotary Switches and Circuit Breakers Operator

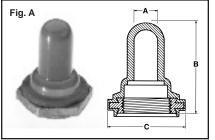
SPECIFICATIONS

Material	Silicone rubber polymer type ASTM D 1418 or A-A-59	588
Mounting Nut	Brass, black-oxide. *Brass, nickel-plated.	
Temperature Range	e80°F to +400°F (-62°C to +204°C)	
Enclosure Protectio	nNEMA/UL/ULC Types 1, 2, 3, 3S, 3R, 4, 4X, 6P, 12, 13	3; IEC IP66/IP68
Pressure Range	Exceeds 15 psi internal and 1500 psi external	
Operational Life	100,000 actuations (minimum)	BoHS
Shelf Life	Excess of 25 years	Compliant
Resistant to	Salt spray, sunlight, ozone, weather, fungus, and most acids and lubricating oils	
Agency Recognitio	nUL & ULC Recognized Component to UL Std. 50	C 7 LUS
Installation	Please see installation instructions on page 19	UL Recognized Component

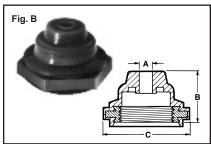


Additional metric sizes available (consult factory)

TOGGLE SWITCH BOOTS



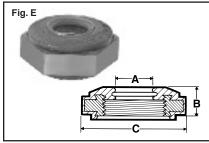
IP66/IP68/NEMA 6P Enclosure Protection



IP66/IP68/NEMA 6P Enclosure Protection

Fig. C Fig. D C Aluminum

ROTARY SHAFT SEALS

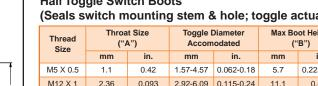


Full Toggle (with Constant I.D.) Switch Boots vternal portions of switch & seals switch mounting hole)

(covers all external portions of switch & seals switch mounting hole) Figure A										
Thread Size	Throat Size ¹ ("A")		Max Toggle Height ²		Max Boot Height ("B")		Flat ("C")		Color	APM Cat. No.
	mm	in.	mm	in.	mm	in.	mm	in.	Color	AFWIGHT. NO.
M6 X 0.75	2.9	0.116	10.8	0.43	14.3	0.562	9.0	0.352	Black	1131/25*
M12 X 0.75	5.3	0.21	16.2	0.64	21.6	0.85	15.8	0.625	Black	C1131/41
M12 X 0.75	5.5	0.219	22.8	0.90	27.7	1.1	15.8	0.625	Black	1131/26-M1275
M12 X 1	6.5	0.256	16.7	0.66	21.4	0.844	15.8	0.625	Black	1131/31-M12
M12 X 1	5.9	0.234	16.9	0.66	21.8	0.859	15.8	0.625	Black	1131/40
M12 X 1	5.5	0.219	22.8	0.90	27.7	1.1	15.8	0.625	Black	1131/26-M1210

Throat size is the maximum diameter of the switch toggle/handle (Dimension "A").

² Max toggle height is the maximum distance from the end of the switch mounting stem to the end of the switch toggle.



Half Toggle Switch Boots

Max Boot Height

("A")

in.

0.62

0.62

0.733

0.547

0.547

mm

15.47

15.47

18.64

13.89

13.89

6.0

(Seals switch mounting stem & hole; toggle actuator protrudes)

(Seals switch mounting stem & hole; toggle actuator protrudes)

in.

0.33

2.67

0.469

0.281

0.281

" "Clear" allows viewing of breaker amp rating and trip state; please enguire for other available colors

5.9

Max Plunger

Height

mm

8.4

6.8

11.9

7.14

7.14

			-	-		-				-
Thread Size	Throat Size ("A")		Toggle Diameter Accomodated		Max Boot Height ("B")		Flat ("C")		Color	APM Cat. No.
	mm	in.	mm	in.	mm	in.	mm	in.		
M5 X 0.5	1.1	0.42	1.57-4.57	0.062-0.18	5.7	0.225/0.25	7.9	0.313	Black	1132/17-M5-5
M12 X 1	2.36	0.093	2.92-6.09	0.115-0.24	11.1	0.437	15.9	0.625	Black	1132/33-M12-1

Dimension "B"

in.

0.64

0.72

0.625

0.625

0.625

mm

16.3

18.3

15.9

15.88

15.88

PUSHBUTTON SWITCHES & CIRCUIT BREAKERS/PROTECTORS **Pushbutton Boots**

Thread

Size¹

M10 X 1

M11 X 1

M12 X 1

M12 X 1

M12 X .75

IP66/IP68/NEMA 6P Enclosure Protection

Seal the shaft and mounting hole of standard rotary switches/potentiometers Shaft Size1 ("A") Thread Size mm in. M7 X 0.75 5.0 0.2 M9 X 0.75 0.250 6.35

M10 X 1

that use a threaded stem and nut mounting. Figure E Height ("B") Flat ("C") Color² APM Cat. No mm in. mm in. 5.5 0.2 12.7 0.500 Gray 1332/39-2* 0.219 0.500 C1332/41* 5.56 12.7 Gray

Switch/potentiometer shaft must have a smooth, round cross-section where it meets the sealing edge of the shaft seal device. Please enquire for other available colors

0.236

IP66/IP68/NEMA 6P Enclosure Protection



0.236

800.498.9034

0.500

Max Plunger

Diameter ("C")

mm

8.1

8.1

10.72

10.72

10.72

12.7

in.

0.32

0.32

0.422

0.422

0.422

Color

Black

Clear

Black

Black

Black

Gray

Figures C & D

APM Cat. No.

C1221/21-M10

C1221/27

NC3030H-M12-1

N3030 M12x1 N3030 M12x.75

1332/45*

Fig.

D D

С С

С

Figure B

TOGGLE SWITCH SEALING BOOTS WITH INTEGRAL IQ[™] MOUNTING NUT



THE IQ CONCENTRO-NUT™ MOUNTS OVER THE SWITCH'S FRONT PANEL MOUNTING-NUT

- Ideal protection against unforgiving environmental hazards prolongs switch reliability
- Ideal for speedy retrofitting of booted and non-booted switches
- Ideal for easy original equipment assembling
- Ideal for meeting aesthetic requirements that call for smooth exterior surface around mounting nut
- Ideal color solutions for matching boot color to exact panel color, or for defining specific control function on request. Standard color choices are gray and black.
- Patent No. 7,964,812 ... made in the USA



The APM HEXSEAL IQ Switch Sealing Boot is designed for applications where it is preferable to retain the original switch's front-panel mounting nut. This version is made possible by the incorporation of a newly designed bonded concentric mounting nut that features an internal cavity configuration allowing the integral CONCENTRO-NUT to sit on and wrap itself around the existing original switch front panel nut. This enables the two nuts to work in concert when tightened. The IQ Switch Sealing Boot mounting design permits an easy and speedy retrofit, or new OEM installation. The use of the IQ Sealing Boot prevents any switch distur-

SPECIFICATIONS

Pressure Range: Exceeds 15 psi internal and 1,500 psi external

Resistant To: Salt spray, sunlight, ozone, weather, ice, sand, dirt, fungus, most acids, solvents and lubricating oils

Installation: Mounts over existing toggle switch actuator. Tighten

Sheath Material: Silicone rubber conforms to A-A-59588,

Mounting Nut (CONCENTRO-NUT) Material: Aluminum

Temperature Range: -94°F to +400°F (-70°C to +204°C)

Class 3B, Grade 60 (unless otherwise specified)

Operational Life: 50,000 actuations (minimum)

Agency Recognition: UL Qualification pending

Enclosure Protection: IEC 60529 IP 66/68 Rating

bance; for example, the undesirable rotation of the switch body and possible stress on its connections.

No special tools or O-Rings, washers or adhesives are required. The IQ Switch Sealing Boot design also features a patented flange sealing-rib that fully contacts the front-panel surface, creating a vacuum seal that protects the mounting hole from gas or liquid seepage contamination. In addition to standard black or gray, any color can be specified to match any panel or to define a control function.

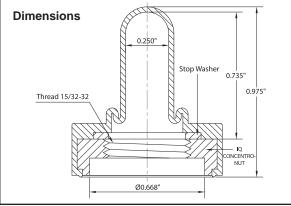
Stop Nut Material: Brass

Shelf Life: Excess of 25 years

approximately three turns.







HOW TO ORDER

Specify APM Boot part number. Example: IQ-1030-(add color code letter here) G=Gray, B=Black Note: For special colors add PMS or other color specification. Consult factory.



44 Honeck Street • Englewood NJ 07631 • (201) 569-5700 • Sales Toll Free (800) 498-9034 • Fax (201) 569-4106 Web: www.apmhexseal.com • E-mail: info@apmhexseal.com

Mouser Electronics

Authorized Distributor

Click to View Pricing, Inventory, Delivery & Lifecycle Information:

APM HEXSEAL: N9040 X 1/8 C1131/35 20